

Term: Fall 2023-2024 Network: Alaska DEED

Norms Reference Data: 2020 Norms Weeks of Instruction: 4 (Fall 2023)

**Grouping:** None **Small Group Display:** No

Math: Math K-12

Growth: Math 2-5 AK 2012 / AK Mathematics: 2012

Summary	
Total Number of Students With Valid Growth Scores	7,794
Mean RIT Score	182.8
Standard Deviation	15.7
Network Grade-Level Mean RIT	182.8
Students At or Above Network Grade-Level Mean RIT	4,348
Grade-Level Mean RIT	188.5
Students At or Above Grade-Level Mean RIT	3,065

	Lo %ile < 21		LoAvg %ile 21-40				HiAvg %ile 61-80		Hi %ile > 80	
Overall Performance	count	%	count	%	count	%	count	%	count	%
Growth: Math 2-5 AK 2012 / AK Mathematics: 2012	2 492	l l 32%	1.427	<b>l</b> <b>l</b> 18%	1.477	<b>l</b> <b>l</b> 19%	1 402	l l 19%	915	l 12%
	2,482	32%	1,427	10% 	1,477	19% 	1,493	19%	915	1 1270

Mean RIT Score	Std Dev
(+/- Smp Err)	
183- <b>183</b> -183	15.7

Instructional Area RIT Range										
Operations and Algebraic Thinking	2,676	l 34%	1,490	l 19% l	1,442	l 19% l	1,333	   17% 	853	   11% 
Number and Operations	2,367	30%	1,552	20%	1,506	l 19%	1,451	l 19% l	917	   12% 
Measurement and Data	2,499	32%	1,451	l 19%	1,279	l 16% l	1,363	   17% 	1,202	   15% 
Geometry	2,182	l 28%	1,389	l 18%	1,526	l l 20% l	1,530	l l 20% l	1,167	   15% 

181 <b>-181</b> -182	17.6
182- <b>182</b> -183	17.0
183- <b>184</b> -184	16.7
184- <b>184</b> -184	17.0

### **Explanatory Notes**

Due to statistical unreliability, summary data for groups of less than 10 are not shown.



Term: Fall 2023-2024 Network: Alaska DEED Norms Reference Data: 2020 Norms Weeks of Instruction: 4 (Fall 2023)

Grouping: None Small Group Display: No

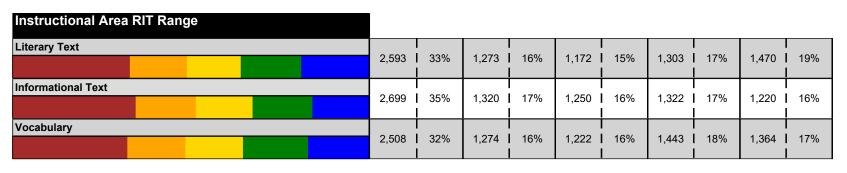
# Language Arts: Reading

Growth: Reading 2-5 AK 2012 V2 / AK English Language Arts: 2012

Summary	
Total Number of Students With Valid Growth Scores	7,811
Mean RIT Score	181.5
Standard Deviation	18.9
Network Grade-Level Mean RIT	181.5
Students At or Above Network Grade-Level Mean RIT	3,950
Grade-Level Mean RIT	186.6
Students At or Above Grade-Level Mean RIT	3,272

	L %ile		Lo <i>l</i> %ile	Avg 21-40	Av %ile	9	Hi <i>A</i> %ile (	lvg 61-80	F %ile	li > 80
Overall Performance	count	%	count	%	count	%	count	%	count	%
Growth: Reading 2-5 AK 2012 V2 / AK English Language Arts: 2012	2,689	34%	1,287	16%	1,161	15%	1,302	17%	1,372	l 18%

Mean RIT Score	Std Dev
(+/- Smp Err)	
181 <b>-181</b> -182	18.9



182- <b>182</b> -183	19.3
180- <b>180</b> -181	19.7
182- <b>182</b> -182	19.8

## **Explanatory Notes**

Due to statistical unreliability, summary data for groups of less than 10 are not shown.



Fall 2023-2024 Term: Network: Alaska DEED

Weeks of Instruction:

Norms Reference Data: 2020 Norms 4 (Fall 2023)

Grouping: None **Small Group Display:** No

Language Arts: Language Usage

Growth: Language 2-12 AK 2012 / AK English Language Arts: 2012

Summary	
Total Number of Students With Valid Growth Scores	4,223
Mean RIT Score	180.1
Standard Deviation	17.8
Network Grade-Level Mean RIT	180.1
Students At or Above Network Grade-Level Mean RIT	2,183
Grade-Level Mean RIT	187.7
Students At or Above Grade-Level Mean RIT	1,588

	Lo %ile < 21		LoAvg %ile 21-40		Avg %ile 41-60		HiAvg %ile 61-80		Hi %ile > 80	
Overall Performance	count	%	count	%	count	%	count	%	count	%
Growth: Language 2-12 AK 2012 / AK English Language Arts: 2012	1,693	l l 40% l	617	l l 15% l	633	l l 15% l	711	l 17%	569	l 13%

Mean RIT Score	Std Dev
(+/- Smp Err)	
180- <b>180</b> -180	17.8

Instructional Area RIT Range										
Writing: Plan, Organize, Develop, Revise, Research	1,658	l 39%	654	l 15%	615	l 15% l	648	l 15%	648	   15% 
Language: Understand, Edit for Grammar, Usage	1,538	36%	640	15%	646	l 15%	717	17%	682	l 16% l
Language: Understand, Edit Mechanics	1,699	l 40%	717	l 17%	692	l 16% l	635	l 15%	480	l l 11% l

181- <b>181</b> -181	18.1
181- <b>181</b> -181	19.8
179- <b>179</b> -179	18.2

## **Explanatory Notes**

Due to statistical unreliability, summary data for groups of less than 10 are not shown.



Fall 2023-2024 Term: Network: Alaska DEED

Norms Reference Data: 2020 Norms Weeks of Instruction:

4 (Fall 2023)

None **Grouping: Small Group Display:** No

Math: Math K-12

Growth: Math 2-5 AK 2012 / AK Mathematics: 2012

Summary	
Total Number of Students With Valid Growth Scores	7,969
Mean RIT Score	193.6
Standard Deviation	16.6
Network Grade-Level Mean RIT	193.6
Students At or Above Network Grade-Level Mean RIT	4,410
Grade-Level Mean RIT	199.5
Students At or Above Grade-Level Mean RIT	3,169

	L %ile	o < 21		Avg 21-40		vg 41-60	Hi <i>A</i> %ile	Avg 61-80		li > 80
Overall Performance	count	%	count	%	count	%	count	%	count	%
Growth: Math 2-5 AK 2012 / AK Mathematics: 2012	0.570	000/	4 440	 	4 405	400/	4.550	100/	000	100/
	2,570	32% 	1,449	l 18% l	1,435	l 18% l	1,553	l 19% l	962	l 12% l

Mean RIT Score	Std Dev
(+/- Smp Err)	
193- <b>194</b> -194	16.6

Instructional Area RIT Range										
Operations and Algebraic Thinking	2,682	   34% 	1,456	l 18%	1,422	l 18%	1,374	l 17%	1,035	l l 13% l
Number and Operations	2,502	31%	1,643	21% 	1,604	20%	1,292	l 16%	928	l 12%
Measurement and Data	2,506	   31% 	1,388	l 17%	1,497	l 19% l	1,421	l 18%	1,157	   15% 
Geometry	2,332	29%	1,525	l 19% l	1,602	20%	1,499	l 19% l	1,011	l l 13% l

193- <b>193</b> -193	18.5
193 <b>-193</b> -193	17.7
194- <b>194</b> -194	17.9
194- <b>194</b> -194	17.5

### **Explanatory Notes**

Custom Grade Report

Due to statistical unreliability, summary data for groups of less than 10 are not shown.



Fall 2023-2024 Term: Network: Alaska DEED

**Small Group Display:** 

Norms Reference Data: 2020 Norms 4 (Fall 2023)

Weeks of Instruction: **Grouping:** 

None

No

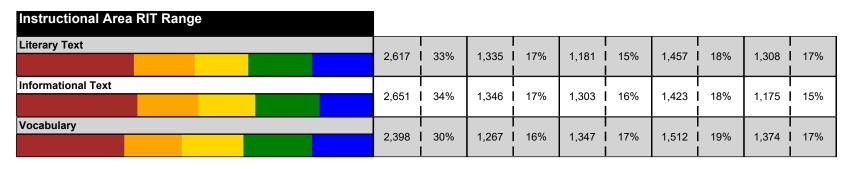
# Language Arts: Reading

Growth: Reading 2-5 AK 2012 V2 / AK English Language Arts: 2012

Summary	
Total Number of Students With Valid Growth Scores	7,898
Mean RIT Score	190.9
Standard Deviation	19.4
Network Grade-Level Mean RIT	190.9
Students At or Above Network Grade-Level Mean RIT	4,239
Grade-Level Mean RIT	196.7
Students At or Above Grade-Level Mean RIT	3,317

	L %ile	o < 21	Lo <i>l</i> %ile	•	Av %ile	vg 41-60		lvg 61-80	F %ile	li > 80
Overall Performance	count	%	count	%	count	%	count	%	count	%
Growth: Reading 2-5 AK 2012 V2 / AK English Language Arts: 2012	2,607	33%	1.326	l 17%	1.251	l 16%	1.413	l 18%	1,301	16%
	_,00.	1	.,020	,. I	.,_0.		.,	1	.,	

Mean RIT Score	Std Dev
(+/- Smp Err)	
191 <b>-191</b> -191	19.4



191- <b>191</b> -191	19.8
190- <b>190</b> -190	20.1
192- <b>192</b> -192	20.5

## **Explanatory Notes**

Custom Grade Report

Due to statistical unreliability, summary data for groups of less than 10 are not shown.



Term: Fall 2023-2024 Network: Alaska DEED Norms Reference Data: 2020 Norms Weeks of Instruction: 4 (Fall 2023)

Grouping: None Small Group Display: No

# Language Arts: Language Usage

Growth: Language 2-12 AK 2012 / AK English Language Arts: 2012

Summary	
Total Number of Students With Valid Growth Scores	4,196
Mean RIT Score	189.2
Standard Deviation	18.5
Network Grade-Level Mean RIT	189.2
Students At or Above Network Grade-Level Mean RIT	2,299
Grade-Level Mean RIT	197.3
Students At or Above Grade-Level Mean RIT	1,602

	Lo %ile < 21		LoAvg %ile 21-40		Avg %ile 41-60		HiAvg %ile 61-80		Hi %ile > 80	
Overall Performance	count	%	count	%	count	%	count	%	count	%
Growth: Language 2-12 AK 2012 / AK English Language Arts: 2012	1,554	l 37%	671	l l 16%	702	l l 17%	757	l 18%	512	l l 12%

Mean RIT Score	Std Dev
(+/- Smp Err)	
189- <b>189</b> -190	18.5

i									
1,584	l 38%	650	l 15%	670	l 16%	750	l 18%	542	l 13%
1,449	35%	689	16%	731	17%	749	18%	578	14%
1,594	l   38%	759	l l 18%	727	l     17%	605	     14%	511	l l l 12%
	1,449	1,449   35%	1,449   35% 689	1,449   35%   689   16%	1,449   35%   689   16%   731	1,449   35%   689   16%   731   17%	1,449   35%   689   16%   731   17%   749	1,449   35%   689   16%   731   17%   749   18%	1,449   35%   689   16%   731   17%   749   18%   578

189- <b>189</b> -190	19.0
190- <b>190</b> -190	19.8
188- <b>188-</b> 189	19.2

## **Explanatory Notes**

Due to statistical unreliability, summary data for groups of less than 10 are not shown.



Term: Fall 2023-2024 Network: Alaska DEED Norms Reference Data: 2020 Norms Weeks of Instruction: 4 (Fall 2023)

Grouping: None Small Group Display: No

Math: Math K-12

Growth: Math 2-5 AK 2012 / AK Mathematics: 2012

Summary	
Total Number of Students With Valid Growth Scores	7,959
Mean RIT Score	202.5
Standard Deviation	17.6
Network Grade-Level Mean RIT	202.5
Students At or Above Network Grade-Level Mean RIT	4,232
Grade-Level Mean RIT	209.1
Students At or Above Grade-Level Mean RIT	2,923

		Lo %ile < 21 count %		LoAvg %ile 21-40		Avg %ile 41-60		HiAvg %ile 61-80		Hi %ile > 80	
Overall Performance	count	%	count	%	count	%	count	%	count	%	
Growth: Math 2-5 AK 2012 / AK Mathematics: 2012	0.007	0.40/	4.500	 	4.007	470/	4 045	470/	000	100/	
	2,697	34%	1,560	l 20% l	1,367	l 17% I	1,345 l	17%	990	12% 	

Mean RIT Score	Std Dev
(+/- Smp Err)	
202 <b>-203-</b> 203	17.6

Instructional Area RIT Range												
Operations and Algebraic Thinking	2,620	l 33% l	1,537	   19% 	1,594	   20% 	1,384	l l 17% l	824	l l 10% l	202 <b>-202</b> -202	18.7
Number and Operations	2,592	   33% 	1,552	   20% 	1,491	   19% 	1,248	   16% 	1,075	   14% 	203- <b>203</b> -203	18.9
Measurement and Data	2,616	   33% 	1,478	   19% 	1,463	   18% 	1,215	   15% 	1,187	l l 15% l	203- <b>203</b> -203	19.0
Geometry	2,581	l 32%	1,637	l l 21% l	1,514	   19% 	1,231	l l 15% l	996	l 13% l	202- <b>203</b> -203	18.3

### **Explanatory Notes**

Due to statistical unreliability, summary data for groups of less than 10 are not shown.



Fall 2023-2024 Term: Network: Alaska DEED

Norms Reference Data: 2020 Norms

4 (Fall 2023)

Weeks of Instruction:

None

**Grouping: Small Group Display:** No

Language Arts: Reading

Growth: Reading 2-5 AK 2012 V2 / AK English Language Arts: 2012

Summary	
Total Number of Students With Valid Growth Scores	7,868
Mean RIT Score	198.8
Standard Deviation	19.5
Network Grade-Level Mean RIT	198.8
Students At or Above Network Grade-Level Mean RIT	4,318
Grade-Level Mean RIT	204.5
Students At or Above Grade-Level Mean RIT	3,411

	L %ile	o < 21	Lo/ %ile	Avg 21-40	Av %ile	/g 41-60		lvg 61-80	H %ile	li > 80
Overall Performance	count	%	count	%	count	%	count	%	count	%
Growth: Reading 2-5 AK 2012 V2 / AK English Language Arts: 2012	2,448	31%	1,384	l 18% l	1,294	l 16%	1,509	l 19%	1,233	16%

Mean RIT Score	Std Dev
(+/- Smp Err)	
199- <b>199</b> -199	19.5

Instructional Area RIT Range										
Literary Text	2,538	l 32%	1,302	l 17%	1,346	l 17% l	1,394	l 18%	1,288	l 16%
Informational Text	2,543	32%	1,353	l 17%	1,342	l 17%	1,406	18%	1,224	l 16%
Vocabulary	2,242	l 28%	1,268	l 16%	1,467	l 19% l	1,498	l 19%	1,393	l 18%

198- <b>198</b> -199	20.1
198 <b>-198</b> -198	20.3
200- <b>200</b> -200	20.1

### **Explanatory Notes**

Custom Grade Report

Due to statistical unreliability, summary data for groups of less than 10 are not shown.



Term: Fall 2023-2024 Network: Alaska DEED Norms Reference Data: 2020 Norms Weeks of Instruction: 4 (Fall 2023)

Grouping: None Small Group Display: No

# Language Arts: Language Usage

Growth: Language 2-12 AK 2012 / AK English Language Arts: 2012

Summary	
Total Number of Students With Valid Growth Scores	4,253
Mean RIT Score	197.6
Standard Deviation	18.1
Network Grade-Level Mean RIT	197.6
Students At or Above Network Grade-Level Mean RIT	2,414
Grade-Level Mean RIT	204.2
Students At or Above Grade-Level Mean RIT	1,723

		.o < 21	_	Avg 21-40		vg 41-60	Hi <i>A</i> %ile (		H %ile	li > 80
Overall Performance	count	%	count	%	count	%	count	%	count	%
Growth: Language 2-12 AK 2012 / AK English Language Arts: 2012	1,416	l I 33% I	690	l l 16% l	797	l 19%	791	19%	559	l l 13% l

Mean RIT Score	Std Dev
(+/- Smp Err)	
197- <b>198</b> -198	18.1

Instructional Area RIT Range										
Writing: Plan, Organize, Develop, Revise, Research										
	1,435	34% 	747	l 18% l	706	l 17% l	763	18% 	602	l 14% l
Language: Understand, Edit for Grammar, Usage		000/		1001				100/		1 404
	1,296	30% 	779	l 18%	790	<b>l</b> 19% <b>l</b>	793	19% 	595	14% 
Language: Understand, Edit Mechanics				,		,				
	1,433	34% 	740	17% 	711	<b>l</b> 17% <b>l</b>	825	l 19% l	544	l 13% l

197- <b>197</b> -198	18.9
198- <b>198</b> -199	19.0
197- <b>197</b> -198	18.9

### **Explanatory Notes**

Due to statistical unreliability, summary data for groups of less than 10 are not shown.



Fall 2023-2024 Term: Network: Alaska DEED

Norms Reference Data: 2020 Norms Weeks of Instruction:

4 (Fall 2023) None

**Grouping: Small Group Display:** No

Math: Math K-12

Growth: Math 6+ AK 2012 / AK Mathematics: 2012

Summary	
Total Number of Students With Valid Growth Scores	7,850
Mean RIT Score	209.4
Standard Deviation	17.3
Network Grade-Level Mean RIT	209.4
Students At or Above Network Grade-Level Mean RIT	4,063
Grade-Level Mean RIT	214.7
Students At or Above Grade-Level Mean RIT	3,121

	Lo %ile < 21		LoAvg %ile 21-40		Avg %ile 41-60		HiAvg %ile 61-80		Hi %ile > 80	
Overall Performance	count	%	count	%	count	%	count	%	count	%
Growth: Math 6+ AK 2012 / AK Mathematics: 2012	0.440	040/	4 5 4 7	 	4 400	400/	4 004	400/	4.044	400/
	2,418	31%	1,547	l 20% l	1,480	l 19% l	1,391 <b>l</b>	18%	1,014	13%

Mean RIT Score	Std Dev
(+/- Smp Err)	
209 <b>-209</b> -210	17.3

Instructional Area RIT Range										
Operations and Algebraic Thinking	2,326	l 30%	1,685	21%	1,607	l 20% l	1,411	   18% 	821	   10% 
The Real and Complex Number Systems	2,215	28%	1,633	21% 	1,403	l 18% l	1,361	   17% 	1,238	   16% 
Geometry	2,379	30%	1,580	20%	1,448	l 18% l	1,434	   18% 	1,009	   13% 
Statistics and Probability	2,436	l 31% l	1,637	l 21% l	1,358	l 17% l	1,354	   17% 	1,065	   14% 

208- <b>209</b> -209	17.8
210 <b>-210-</b> 211	19.1
209 <b>-210-</b> 210	17.9
209 <b>-209</b> -209	19.0

### **Explanatory Notes**

Custom Grade Report

Due to statistical unreliability, summary data for groups of less than 10 are not shown.



Term: Fall 2023-2024 Network: Alaska DEED Norms Reference Data: 2020 Norms Weeks of Instruction: 4 (Fall 2023)

**Grouping:** None **Small Group Display:** No

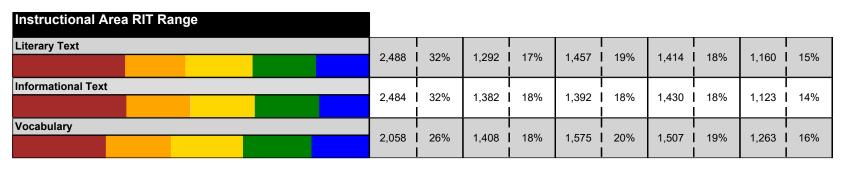
# Language Arts: Reading

Growth: Reading 6+ AK 2012 V2 / AK English Language Arts: 2012

Summary	
Total Number of Students With Valid Growth Scores	7,811
Mean RIT Score	205.1
Standard Deviation	18.1
Network Grade-Level Mean RIT	205.1
Students At or Above Network Grade-Level Mean RIT	4,154
Grade-Level Mean RIT	210.2
Students At or Above Grade-Level Mean RIT	3,342

	Lo %ile < 21		LoAvg %ile 21-40		Avg %ile 41-60		HiAvg %ile 61-80		Hi %ile > 80	
Overall Performance	count	%	count	%	count	%	count	%	count	%
Growth: Reading 6+ AK 2012 V2 / AK English Language Arts: 2012	2,381	l 30%	1,318	l I 17%	1,504	l 19%	1,506	l 1 19%	1,102	l 14%

Mean RIT Score	Std Dev
(+/- Smp Err)	
205 <b>-205</b> -205	18.1



205- <b>205</b> -205	18.8
204- <b>205</b> -205	18.8
206- <b>206-</b> 206	19.1

### **Explanatory Notes**

Due to statistical unreliability, summary data for groups of less than 10 are not shown.



Term: Fall 2023-2024 Network: Alaska DEED Norms Reference Data: 2020 Norms Weeks of Instruction: 4 (Fall 2023)

Grouping: None Small Group Display: No

# Language Arts: Language Usage

Growth: Language 2-12 AK 2012 / AK English Language Arts: 2012

Summary	
Total Number of Students With Valid Growth Scores	4,000
Mean RIT Score	202.7
Standard Deviation	18.3
Network Grade-Level Mean RIT	202.7
Students At or Above Network Grade-Level Mean RIT	2,288
Grade-Level Mean RIT	209.4
Students At or Above Grade-Level Mean RIT	1,625

	Lo %ile < 21		LoAvg %ile 21-40		Avg %ile 41-60		HiAvg %ile 61-80		Hi %ile > 80	
Overall Performance	count	%	count	%	count	%	count	%	count	%
Growth: Language 2-12 AK 2012 / AK English Language Arts: 2012	1,332	33%	662	l l 17% l	757	l 19% l	706	18%	543	l 14%

Mean RIT Score	Std Dev
(+/- Smp Err)	
202 <b>-203</b> -203	18.3

Instructional Area RIT Range										
Writing: Plan, Organize, Develop, Revise, Research	1,371	   34% 	653	l l 16% l	701	l 18% l	719	l l 18% l	556	   14% 
Language: Understand, Edit for Grammar, Usage	1,281	   32% 	709	   18% 	772	l 19% l	702	   18% 	536	l l 13% l
Language: Understand, Edit Mechanics	1,297	l l 32% l	664	l l 17% l	748	l 19% l	770	l l 19% l	521	l l 13% l

202 <b>-202</b> -203	19.8
203- <b>203</b> -203	18.7
203- <b>203</b> -203	18.8

## **Explanatory Notes**

Due to statistical unreliability, summary data for groups of less than 10 are not shown.



Term: Fall 2023-2024 Network: Alaska DEED

Weeks of Instruction:

**Grouping:** 

**Small Group Display:** 

Norms Reference Data: 2020 Norms

4 (Fall 2023)

None No

Math: Math K-12

Growth: Math 6+ AK 2012 / AK Mathematics: 2012

Summary	
Total Number of Students With Valid Growth Scores	7,718
Mean RIT Score	215.3
Standard Deviation	18.3
Network Grade-Level Mean RIT	215.3
Students At or Above Network Grade-Level Mean RIT	3,892
Grade-Level Mean RIT	220.2
Students At or Above Grade-Level Mean RIT	3,068

	Lo %ile < 21		LoAvg %ile 21-40		Avg %ile 41-60		HiAvg %ile 61-80		Hi %ile > 80	
Overall Performance	count	%	count	%	count	%	count	%	count	%
Growth: Math 6+ AK 2012 / AK Mathematics: 2012	2,264	l 29%	1.612	l 21%	1.427	l l 18%	1,338	l 17%	1,077	14%
	2,204	. 2070 I	1,012	1	1,721	. 1070 I	1,000	1770	1,077	I 1470

Mean RIT Score	Std Dev
(+/- Smp Err)	
215 <b>-215</b> -216	18.3

Instructional Area RIT Range										
Operations and Algebraic Thinking	2,220	l 29% l	1,643	l 21% l	1,468	l 19% l	1,367	l l 18% l	1,020	l l 13% l
The Real and Complex Number Systems	2,083	27%	1,582	20%	1,406	l 18% l	1,364	   18% 	1,283	   17% 
Geometry	2,326	   30% 	1,592	   21% 	1,416	l 18% l	1,324	   17% 	1,060	   14% 
Statistics and Probability	2,296	30%	1,620	21%	1,429	l 19% l	1,277	l l 17% l	1,096	   14% 

215- <b>215</b> -215	19.0
216- <b>216</b> -217	19.9
215 <b>-215</b> -215	18.9
215 <b>-215</b> -215	19.9

### **Explanatory Notes**

Due to statistical unreliability, summary data for groups of less than 10 are not shown.



Fall 2023-2024 Term: Network: Alaska DEED

Norms Reference Data: 2020 Norms

4 (Fall 2023)

Weeks of Instruction: **Grouping: Small Group Display:** 

None

No

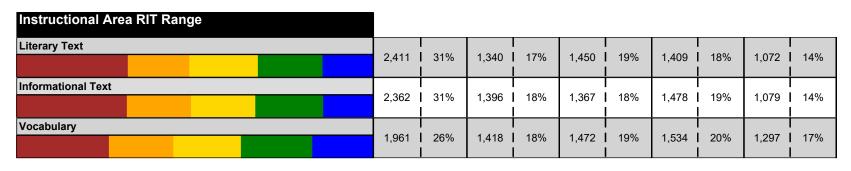
Language Arts: Reading

Growth: Reading 6+ AK 2012 V2 / AK English Language Arts: 2012

Summary	
Total Number of Students With Valid Growth Scores	7,682
Mean RIT Score	209.2
Standard Deviation	17.9
Network Grade-Level Mean RIT	209.2
Students At or Above Network Grade-Level Mean RIT	4,153
Grade-Level Mean RIT	214.2
Students At or Above Grade-Level Mean RIT	3,272

	L %ile	-	Lo# %ile	Avg 21-40		/g 41-60	HiA %ile (		H %ile	
Overall Performance	count	%	count	%	count	%	count	%	count	%
Growth: Reading 6+ AK 2012 V2 / AK English Language Arts: 2012	2,291	30%	1,314	l 17%	1,555	20%	1,400	18%	1,122	15%

Mean RIT Score	Std Dev
(+/- Smp Err)	
209 <b>-209</b> -209	17.9



208- <b>208</b> -209	18.8
209- <b>209</b> -209	18.4
211 <b>-211-</b> 211	18.9

### **Explanatory Notes**

Due to statistical unreliability, summary data for groups of less than 10 are not shown.



Term: Fall 2023-2024
Network: Alaska DEED

Norms Reference Data: 2020 Norms Weeks of Instruction: 4 (Fall 2023)

Grouping: None Small Group Display: No

# Language Arts: Language Usage

Growth: Language 2-12 AK 2012 / AK English Language Arts: 2012

Summary	
Total Number of Students With Valid Growth Scores	3,979
Mean RIT Score	206.9
Standard Deviation	17.7
Network Grade-Level Mean RIT	206.9
Students At or Above Network Grade-Level Mean RIT	2,283
Grade-Level Mean RIT	212.6
Students At or Above Grade-Level Mean RIT	1,724

	Lo %ile < 21		LoAvg %ile 21-40		Avg %ile 41-60		HiAvg %ile 61-80		Hi %ile > 80	
Overall Performance	count	%	count	%	count	%	count	%	count	%
Growth: Language 2-12 AK 2012 / AK English Language Arts: 2012	1,227	l l 31% l	702	l l 18% l	770	l 19% l	771	l 19%	509 l	l 13%

Mean RIT Score	Std Dev
(+/- Smp Err)	
207 <b>-207</b> -207	17.7

Instructional Area RIT Range										
Writing: Plan, Organize, Develop, Revise, Research										
	1,255	32% 	645	l 16% l	728	<b>l</b> 18% <b>l</b>	722	l 18% l	629	l 16% l
Language: Understand, Edit for Grammar, Usage		000/		100/	- 40				- 40	
	1,187	30% 	755	l 19% l	749	<b>l</b> 19% <b>l</b>	745	l 19% l	543	l 14% l
Language: Understand, Edit Mechanics						l 				
	1,135	29% 	747	l 19% l	822	<b>l</b> 21% <b>l</b>	760	l 19% l	515	l 13% l

206 <b>-207</b> -207	19.6
207- <b>207</b> -207	17.8
207- <b>207</b> -207	18.0

### **Explanatory Notes**

Due to statistical unreliability, summary data for groups of less than 10 are not shown.



Term: Fall 2023-2024 Network: Alaska DEED Norms Reference Data: 2020 Norms
Weeks of Instruction: 4 (Fall 2023)

Grouping: None Small Group Display: No

Math: Math K-12

Growth: Math 6+ AK 2012 / AK Mathematics: 2012

Summary	
Total Number of Students With Valid Growth Scores	7,520
Mean RIT Score	219.4
Standard Deviation	19.5
Network Grade-Level Mean RIT	219.4
Students At or Above Network Grade-Level Mean RIT	3,765
Grade-Level Mean RIT	224.9
Students At or Above Grade-Level Mean RIT	2,981

	Lo %ile < 21		LoAvg %ile 21-40		Avg %ile 41-60		HiAvg %ile 61-80		Hi %ile > 80	
Overall Performance	count	%	count	%	count	%	count	%	count	%
Growth: Math 6+ AK 2012 / AK Mathematics: 2012	2,324	31%	1,576	l 21%	1,339	l l 18%	1,265	l 17%	1,016	14%

Mean RIT Score	Std Dev
(+/- Smp Err)	
219 <b>-219</b> -220	19.5

Instructional Area RIT Range										
Operations and Algebraic Thinking	2,251	30%	1,547	l 21%	1,395	   19% 	1,249	l 17%	1,078	   14% 
The Real and Complex Number Systems	2,151	29%	1,624	22%	1,431	   19% 	1,202	l 16%	1,112	   15% 
Geometry	2,257	30%	1,560	21%	1,365	   18% 	1,282	l 17%	1,056	   14% 
Statistics and Probability	2,232	30%	1,652	22%	1,465	   19% 	1,132	l 15%	1,039	   14% 

219- <b>219</b> -220	20.7
220- <b>220</b> -220	20.6
219- <b>220</b> -220	20.2
219 <b>-219</b> -219	20.5

### **Explanatory Notes**

Custom Grade Report

Due to statistical unreliability, summary data for groups of less than 10 are not shown.



Fall 2023-2024 Term: Network: Alaska DEED

Norms Reference Data: 2020 Norms Weeks of Instruction: 4 (Fall 2023) **Grouping:** 

**Small Group Display:** 

None

No

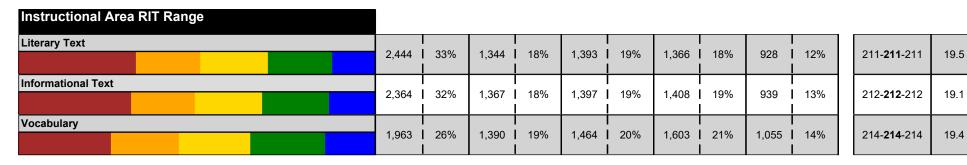
Language Arts: Reading

Growth: Reading 6+ AK 2012 V2 / AK English Language Arts: 2012

Summary	
Total Number of Students With Valid Growth Scores	7,475
Mean RIT Score	212.2
Standard Deviation	18.5
Network Grade-Level Mean RIT	212.2
Students At or Above Network Grade-Level Mean RIT	4,066
Grade-Level Mean RIT	218.0
Students At or Above Grade-Level Mean RIT	3,225

	Lo %ile < 21				Avg %ile 41-60		HiAvg %ile 61-80		Hi %ile > 80	
Overall Performance	count	%	count	%	count	%	count	%	count	%
Growth: Reading 6+ AK 2012 V2 / AK English Language Arts: 2012	2,238	l I 30% I	1,331	l l 18% l	1,508	l l 20% l	1,446	l 19% l	952	l 13%

Mean RIT Score	Std Dev
(+/- Smp Err)	
212 <b>-212</b> -212	18.5



### **Explanatory Notes**

Due to statistical unreliability, summary data for groups of less than 10 are not shown.



Fall 2023-2024 Term: Network: Alaska DEED

Norms Reference Data: 2020 Norms

4 (Fall 2023)

Weeks of Instruction: Grouping:

**Small Group Display:** 

None

No

# Language Arts: Language Usage

Growth: Language 2-12 AK 2012 / AK English Language Arts: 2012

Summary	
Total Number of Students With Valid Growth Scores	3,949
Mean RIT Score	210.6
Standard Deviation	17.4
Network Grade-Level Mean RIT	210.6
Students At or Above Network Grade-Level Mean RIT	2,197
Grade-Level Mean RIT	215.5
Students At or Above Grade-Level Mean RIT	1,705

	L %ile	o < 21	LoAvg %ile 21-40		Avg %ile 41-60		HiAvg %ile 61-80		Hi %ile > 80	
Overall Performance	count	%	count	%	count	%	count	%	count	%
Growth: Language 2-12 AK 2012 / AK English Language Arts: 2012	1.161	29%	686	l l 17%	794	l 20%	781	20%	527	13%
	1,101	2970 	000	1770 	1 94	1 2070 	101	2070	327	1370

Mean RIT Score	Std Dev
(+/- Smp Err)	
210- <b>211</b> -211	17.4

Instructional Area RIT Range										
Writing: Plan, Organize, Develop, Revise, Research	1,219	l 31%	644	l 16%	723	l 18% l	682	l l 17% l	681	   17% 
Language: Understand, Edit for Grammar, Usage	1,135	29%	784	20%	764	l 19%	720	l 18% l	546	   14% 
Language: Understand, Edit Mechanics	1,033	l 26%	776	l 20%	825	l 21% l	772	l l 20% l	543	   14% 

210 <b>-210</b> -211	19.5
210 <b>-210</b> -211	17.6
211- <b>211</b> -211	17.7

## **Explanatory Notes**

Custom Grade Report

Due to statistical unreliability, summary data for groups of less than 10 are not shown.



**Term:** Fall 2023-2024

Network: Alaska DEED

Norms Reference Data: 2020 Norms Weeks of Instruction: 4 (Fall 2023)

Grouping: None Small Group Display: No

Math: Math K-12

Growth: Math 6+ AK 2012 / AK Mathematics: 2012

Summary	
Total Number of Students With Valid Growth Scores	7,073
Mean RIT Score	223.1
Standard Deviation	19.7
Network Grade-Level Mean RIT	223.1
Students At or Above Network Grade-Level Mean RIT	3,465
Grade-Level Mean RIT	226.4
Students At or Above Grade-Level Mean RIT	3,040

	Lo %ile < 21		LoAvg %ile 21-40		Avg %ile 41-60		HiAvg %ile 61-80		Hi %ile > 80	
Overall Performance	count	%	count	%	count	%	count	%	count	%
Growth: Math 6+ AK 2012 / AK Mathematics: 2012	1,854	26%	1,477	l l 21%	1,388	l l 20%	1,269	l 18%	1,085	15%

Mean RIT Score	Std Dev
(+/- Smp Err)	
223 <b>-223</b> -223	19.7

Instructional Area RIT Range												
Operations and Algebraic Thinking	1,864	26%	1,374	l 19%	1,244	l 18%	1,391	20%	1,200	l l 17% l	224- <b>224</b> -2	24 21.2
The Real and Complex Number Systems	1,729	24%	1,548	22%	1,361	l 19%	1,391	20%	1,044	l 15%	223- <b>223</b> -2	24 20.3
Geometry	1,877	27%	1,456	21% 	1,247	l 18%	1,412	20%	1,081	l 15% l	223 <b>-223</b> -2	24 20.7
Statistics and Probability	1,946	28%	1,570	22%	1,424	l 20%	1,147	16%	986	l 14% l	222 <b>-222-</b> 2	22 20.4

### **Explanatory Notes**

Custom Grade Report

Due to statistical unreliability, summary data for groups of less than 10 are not shown.



Term: Fall 2023-2024 Network: Alaska DEED Norms Reference Data: 2020 Norms Weeks of Instruction: 4 (Fall 2023)

Grouping: None Small Group Display: No

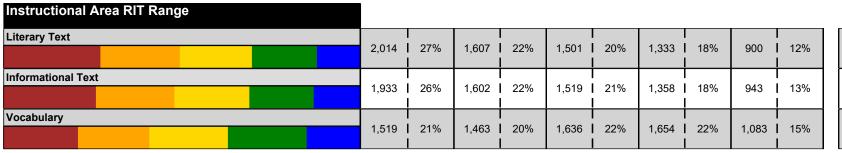
# Language Arts: Reading

Growth: Reading 6+ AK 2012 V2 / AK English Language Arts: 2012

Summary	
Total Number of Students With Valid Growth Scores	7,355
Mean RIT Score	214.8
Standard Deviation	18.1
Network Grade-Level Mean RIT	214.7
Students At or Above Network Grade-Level Mean RIT	3,992
Grade-Level Mean RIT	218.9
Students At or Above Grade-Level Mean RIT	3,339

	Lo %ile < 21		LoAvg %ile 21-40		Avg %ile 41-60		HiAvg %ile 61-80		Hi %ile > 80	
Overall Performance	count	%	count	%	count	%	count	%	count	%
Growth: Reading 6+ AK 2012 V2 / AK English Language Arts: 2012	1,853	25%	1,500	l l 20%	1,492	l 20%	1,630	22%	880	l l 12%

Mean RIT Score	Std Dev
(+/- Smp Err)	
215 <b>-215</b> -215	18.1



213- <b>213</b> -214	19.3
214- <b>214</b> -214	18.7
217 <b>-217</b> -217	18.8

## **Explanatory Notes**

Due to statistical unreliability, summary data for groups of less than 10 are not shown.



Fall 2023-2024 Term: Network: Alaska DEED

Norms Reference Data: 2020 Norms

4 (Fall 2023)

Weeks of Instruction: **Grouping:** 

**Small Group Display:** 

None

No

# Language Arts: Language Usage

Growth: Language 2-12 AK 2012 / AK English Language Arts: 2012

Summary	
Total Number of Students With Valid Growth Scores	4,012
Mean RIT Score	214.1
Standard Deviation	16.4
Network Grade-Level Mean RIT	214.1
Students At or Above Network Grade-Level Mean RIT	2,120
Grade-Level Mean RIT	216.7
Students At or Above Grade-Level Mean RIT	1,930

	Lo %ile < 21		LoAvg %ile 21-40		Avg %ile 41-60		HiAvg %ile 61-80		Hi %ile > 80	
Overall Performance	count	%	count	%	count	%	count	%	count	%
Growth: Language 2-12 AK 2012 / AK English Language Arts: 2012	911	23%	776	l l 19% l	834	l l 21% l	878	22%	613	l 15%

Mean RIT Score	Std Dev
(+/- Smp Err)	
214 <b>-214</b> -214	16.4

Instructional Area RIT Range										
Writing: Plan, Organize, Develop, Revise, Research	1,067	l 27% l	664	   17% 	793	l 20% l	767	l l 19% l	721	l l 18% l
Language: Understand, Edit for Grammar, Usage	989	   25% 	791	   20% 	830	l 21% l	846	   21% 	556	   14% 
Language: Understand, Edit Mechanics	816	l l 20% l	755	l l 19% l	920	l l 23% l	892	l l 22% l	629	   16% 

213- <b>214</b> -214	18.5
213- <b>213</b> -214	16.5
215- <b>215</b> -215	16.7

### **Explanatory Notes**

Due to statistical unreliability, summary data for groups of less than 10 are not shown.