

Term: Fall 2024-2025 Network: Alaska DEED Norms Reference Data: 2020 Norms Weeks of Instruction: 4 (Fall 2024)

Grouping: None **Small Group Display:** No

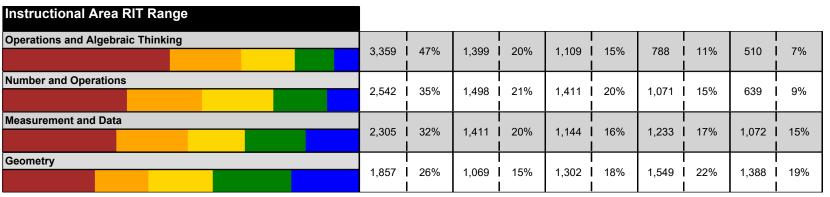
Math: Math K-12

Growth: Math 2-5 AK 2012 1.1 / AK Mathematics Standards: 2012

| Summary | |
|---|-------|
| Total Number of Students With Valid Growth Scores | 7,165 |
| Mean RIT Score | 181.0 |
| Standard Deviation | 15.4 |
| Network Grade-Level Mean RIT | 181.0 |
| Students At or Above Network Grade-Level Mean RIT | 3,970 |
| Grade-Level Mean RIT | 188.5 |
| Students At or Above Grade-Level Mean RIT | 2,392 |

| | | .o < 21 | | Avg 21-40 | | vg 41-60 | Hi <i>A</i> %ile (| | F %ile | li > 80 |
|---|-------|------------|-------|--------------|-------|-------------|-----------------------|------------|-----------|------------|
| Overall Performance | count | % | count | % | count | % | count | % | count | % |
| Growth: Math 2-5 AK 2012 1.1 / AK Mathematics Standards: 2012 | 0.500 | 000/ | 4 475 | . 040/ | 4.070 | 100/ | 4.450 | 100/ | 500 | 00/ |
| | 2,568 | l 36% l | 1,475 | l 21% l | 1,373 | l 19% l | 1,153 | l 16% l | 596 | l 8% l |

| Mean RIT Score | Std Dev |
|----------------------|---------|
| (+/- Smp Err) | |
| 181- 181 -181 | 15.4 |



| 176- 176 -176 | 18.2 |
|----------------------|------|
| 180- 180 -181 | 17.0 |
| 183 -183 -184 | 17.1 |
| 186- 186 -187 | 19.7 |

Explanatory Notes

Custom Grade Report

Due to statistical unreliability, summary data for groups of less than 10 are not shown.



Term: Fall 2024-2025 Network: Alaska DEED Norms Reference Data: 2020 Norms Weeks of Instruction: 4 (Fall 2024)

Grouping: None Small Group Display: No

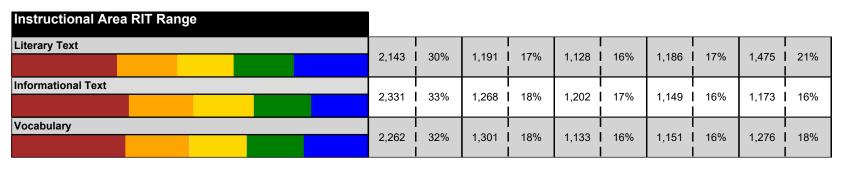
Language Arts: Reading

Growth: Reading 2-5 AK 2012 1.1 / AK English/Language Arts Standards: 2012

| Summary | |
|---|-------|
| Total Number of Students With Valid Growth Scores | 7,123 |
| Mean RIT Score | 182.4 |
| Standard Deviation | 18.4 |
| Network Grade-Level Mean RIT | 182.4 |
| Students At or Above Network Grade-Level Mean RIT | 3,543 |
| Grade-Level Mean RIT | 186.6 |
| Students At or Above Grade-Level Mean RIT | 3,012 |

| | Lo %ile < 21 | | LoAvg %ile 21-40 | | Avg %ile 41-60 | | HiAvg %ile 61-80 | | Hi %ile > 80 | |
|--|-----------------|------------------|---------------------|-----------------------|-------------------|-----------------------|---------------------|----------------------|-----------------|------|
| Overall Performance | count | % | count | % | count | % | count | % | count | % |
| Growth: Reading 2-5 AK 2012 1.1 / AK English/Language Arts Standards: 2012 | 2,299 | l _{32%} | 1.253 | l l _{18%} | 1.072 | l 1 _{15%} | 1,182 | l 1 _{7%} | 1,317 | 18% |
| | 2,200 | 32,0 | 1,200 | | 1,572 | .570 | ',''02 | l, | ',517 | .570 |

| Mean RIT Score | Std Dev |
|----------------------|---------|
| (+/- Smp Err) | |
| 182 -182 -183 | 18.4 |



| 184- 184 -184 | 19.3 |
|----------------------|------|
| 181- 181 -182 | 19.6 |
| 182- 182 -182 | 19.3 |

Explanatory Notes

Custom Grade Report

Due to statistical unreliability, summary data for groups of less than 10 are not shown.



Term: Fall 2024-2025 Network: Alaska DEED Norms Reference Data: 2020 Norms Weeks of Instruction: 4 (Fall 2024)

Grouping: None Small Group Display: No

Language Arts: Language Usage

Growth: Language 2+ AK 2012 1.1 / AK English/Language Arts Standards: 2012

| Summary | |
|---|-------|
| Total Number of Students With Valid Growth Scores | 3,486 |
| Mean RIT Score | 180.4 |
| Standard Deviation | 17.9 |
| Network Grade-Level Mean RIT | 180.4 |
| Students At or Above Network Grade-Level Mean RIT | 1,868 |
| Grade-Level Mean RIT | 187.7 |
| Students At or Above Grade-Level Mean RIT | 1,351 |

| | Lo %ile < 21 | | LoAvg %ile 21-40 | | Avg %ile 41-60 | | HiAvg %ile 61-80 | | Hi %ile > 80 | |
|--|-----------------|-----|---------------------|-----------------------|-------------------|-----------------------|---------------------|-----------------------|-----------------|----------------------|
| Overall Performance | count | % | count | % | count | % | count | % | count | % |
| Growth: Language 2+ AK 2012 1.1 / AK English/Language Arts Standards: 2012 | 1,255 | 36% | 575 | l l _{16%} | 575 | l 1 _{16%} | 627 | l l _{18%} | 454 | l 1 _{3%} |
| | ., | | | | | | | | | |

| Mean RIT Score | Std Dev |
|----------------------|---------|
| (+/- Smp Err) | |
| 180 -180 -181 | 17.9 |

| Instructional Area RIT Range | | | | | | | | | | |
|---|-------|------------|-----|------------|-----|--------------------------|-----|---------|-----|------------|
| Writing: Write, Revise Texts for Purpose and Audience | | | | | | | | | | |
| | 1,339 | l 38% l | 553 | l 16% l | 518 | l 15% l | 559 | 16% | 517 | l 15% l |
| Language: Understand, Edit for Grammar, Usage | | | | | | | | , | | |
| | 1,176 | 34% | 554 | l 16% l | 575 | l 16% l | 591 | 17% | 590 | l 17% l |
| Language: Understand, Edit for Mechanics | | | | | | | | | | |
| | 1,196 | 34% | 630 | l 18% l | 703 | l 20% l | 610 | 17% | 347 | l 10% l |

| 180- 180 -180 | 19.6 |
|----------------------|------|
| 181- 182 -182 | 20.4 |
| 179 -180 -180 | 17.8 |

Explanatory Notes

Due to statistical unreliability, summary data for groups of less than 10 are not shown.



Term: Fall 2024-2025 Network: Alaska DEED Norms Reference Data: 2020 Norms Weeks of Instruction: 4 (Fall 2024)

Grouping: None **Small Group Display:** No

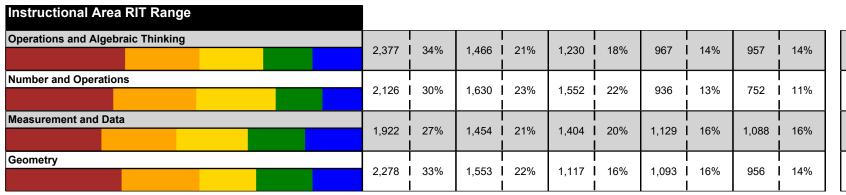
Math: Math K-12

Growth: Math 2-5 AK 2012 1.1 / AK Mathematics Standards: 2012

| Summary | |
|---|-------|
| Total Number of Students With Valid Growth Scores | 6,997 |
| Mean RIT Score | 193.4 |
| Standard Deviation | 16.2 |
| Network Grade-Level Mean RIT | 193.4 |
| Students At or Above Network Grade-Level Mean RIT | 3,676 |
| Grade-Level Mean RIT | 199.5 |
| Students At or Above Grade-Level Mean RIT | 2,446 |

| | Lo %ile < 21 | | LoAvg %ile 21-40 | | Avg %ile 41-60 | | HiAvg %ile 61-80 | | Hi %ile > 80 | |
|---|-----------------|------|---------------------|------------|-------------------|------------|---------------------|----------|-----------------|----------|
| Overall Performance | count | % | count | % | count | % | count | % | count | % |
| Growth: Math 2-5 AK 2012 1.1 / AK Mathematics Standards: 2012 | 0.400 | 200/ | 4.005 | J 040/ | 4 222 | 400/ | 4.050 | 450/ | 000 | 400/ |
| | 2,132 | 30% | 1,665 | l 24% I | 1,333 | l 19% l | 1,059 | 15% I | 808 | 12% I |

| Mean RIT Score | Std Dev |
|----------------------|---------|
| (+/- Smp Err) | |
| 193- 193 -194 | 16.2 |



| 192 -193- 193 | 19.2 |
|----------------------|------|
| 193- 193 -193 | 17.6 |
| 195- 195 -195 | 17.6 |
| 193- 193 -194 | 19.8 |

Explanatory Notes

Custom Grade Report

Due to statistical unreliability, summary data for groups of less than 10 are not shown.



Fall 2024-2025 Term: Network: Alaska DEED

Weeks of Instruction:

Norms Reference Data: 2020 Norms 4 (Fall 2024)

None **Grouping: Small Group Display:** No

Language Arts: Reading

Growth: Reading 2-5 AK 2012 1.1 / AK English/Language Arts Standards: 2012

| Summary | |
|---|-------|
| Total Number of Students With Valid Growth Scores | 6,959 |
| Mean RIT Score | 192.6 |
| Standard Deviation | 18.1 |
| Network Grade-Level Mean RIT | 192.6 |
| Students At or Above Network Grade-Level Mean RIT | 3,688 |
| Grade-Level Mean RIT | 196.7 |
| Students At or Above Grade-Level Mean RIT | 3,120 |

| | Lo %ile < 21 | | LoAvg %ile 21-40 | | Avg %ile 41-60 | | HiAvg %ile 61-80 | | Hi %ile > 80 | |
|--|-----------------|---------------------|---------------------|-----------------------|-------------------|-----------------------|---------------------|-----------------------|-----------------|------|
| Overall Performance | count | % | count | % | count | % | count | % | count | % |
| Growth: Reading 2-5 AK 2012 1.1 / AK English/Language Arts Standards: 2012 | 1,932 | l _{28%} | 1,300 | l I _{19%} | 1.252 | l I _{18%} | 1,275 | l l _{18%} | 1,200 | 17% |
| | 1,002 | | 1,000 | | 1,202 | 1070 | 1,270 | | 1,200 | 1770 |

| Mean RIT Score | Std Dev |
|----------------------|---------|
| (+/- Smp Err) | |
| 192 -193- 193 | 18.1 |

| Instructional Area RIT Range | | | | | | | | | | |
|------------------------------|-------|-------|-------|-----|-------|-------|-------|-------|-------|-------|
| Literary Text | 1,914 | 28% | 1,335 | 19% | 1,247 | l 18% | 1,294 | l 19% | 1,169 | l 17% |
| Informational Text | 2,003 | 29% | 1,326 | 19% | 1,179 | 17% | 1,340 | 19% | 1,111 | l 16% |
| Vocabulary | 1,959 | l 28% | 1,083 | 16% | 1,276 | l 18% | 1,380 | l 20% | 1,261 | l 18% |

| 193- 193 -193 | 18.7 |
|----------------------|------|
| 192- 192 -192 | 19.0 |
| 193- 193 -193 | 19.7 |

Explanatory Notes

Due to statistical unreliability, summary data for groups of less than 10 are not shown.



Fall 2024-2025 Term: Network: Alaska DEED

Norms Reference Data: 2020 Norms 4 (Fall 2024) Weeks of Instruction:

None **Grouping: Small Group Display:** No

Language Arts: Language Usage

Growth: Language 2+ AK 2012 1.1 / AK English/Language Arts Standards: 2012

| Summary | |
|---|-------|
| Total Number of Students With Valid Growth Scores | 3,557 |
| Mean RIT Score | 189.6 |
| Standard Deviation | 17.8 |
| Network Grade-Level Mean RIT | 189.6 |
| Students At or Above Network Grade-Level Mean RIT | 2,025 |
| Grade-Level Mean RIT | 197.3 |
| Students At or Above Grade-Level Mean RIT | 1,340 |

| | Lo %ile < 21 | | LoAvg %ile 21-40 | | Avg %ile 41-60 | | HiAvg %ile 61-80 | | Hi %ile > 80 | |
|--|-----------------|-----|---------------------|-----------------------|-------------------|------------------|---------------------|-----|-----------------|-----|
| Overall Performance | count | % | count | % | count | % | count | % | count | % |
| Growth: Language 2+ AK 2012 1.1 / AK English/Language Arts Standards: 2012 | 1,247 | 35% | 575 | l I _{16%} | 695 | l _{20%} | 652 | 18% | 388 | 11% |
| | ',_ ', | | 0,0 | l 1078 | 000 | l 20% | 002 | | | |

| Mean RIT Score | Std Dev |
|----------------------|---------|
| (+/- Smp Err) | |
| 189 -190 -190 | 17.8 |

| Instructional Area RIT Range | | | | | | | | | | |
|---|-------|-------|-----|-------|-----|------------|-----|------------|-----|---------------|
| Writing: Write, Revise Texts for Purpose and Audience | 1,203 | l 34% | 620 | l 17% | 610 | l 17% l | 678 | l 19% l | 446 | 13% |
| Language: Understand, Edit for Grammar, Usage | 1,208 | 34% | 601 | l 17% | 628 | l 18% l | 689 | l 19% | 431 | 12% |
| Language: Understand, Edit for Mechanics | 1,338 | l 38% | 594 | l 17% | 608 | l 17% l | 599 | l 17% | 418 | 12% |

| 190- 190 -190 | 19.0 |
|----------------------|------|
| 190- 190 -191 | 18.9 |
| 188- 189 -189 | 19.2 |

Explanatory Notes

Custom Grade Report

Due to statistical unreliability, summary data for groups of less than 10 are not shown.



Term: Fall 2024-2025 Network: Alaska DEED Norms Reference Data: 2020 Norms Weeks of Instruction: 4 (Fall 2024)

Grouping: None
Small Group Display: No

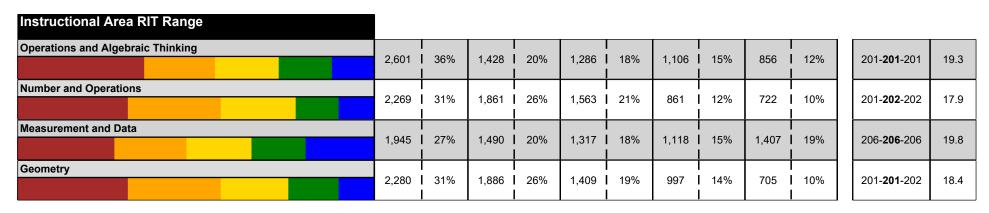
Math: Math K-12

Growth: Math 2-5 AK 2012 1.1 / AK Mathematics Standards: 2012

| Summary | |
|---|-------|
| Total Number of Students With Valid Growth Scores | 7,277 |
| Mean RIT Score | 202.6 |
| Standard Deviation | 16.9 |
| Network Grade-Level Mean RIT | 202.6 |
| Students At or Above Network Grade-Level Mean RIT | 3,815 |
| Grade-Level Mean RIT | 209.1 |
| Students At or Above Grade-Level Mean RIT | 2,384 |

| | | Lo LoAvg %ile < 21 %ile 21-4 | | • | | vg 41-60 | Hi <i>A</i> %ile | | | li > 80 |
|---|-------|---------------------------------|-------|------------|-------|-------------|---------------------|-----|-------|------------|
| Overall Performance | count | % | count | % | count | % | count | % | count | % |
| Growth: Math 2-5 AK 2012 1.1 / AK Mathematics Standards: 2012 | 2,268 | 31% | 1,738 | l l 24% | 1,442 | l l 20% | 984 | 14% | 845 | l 12% |
| | | | 1 | l | | | | | | ı |

| Mean RIT Score | Std Dev |
|----------------------|---------|
| (+/- Smp Err) | |
| 202 -203 -203 | 16.9 |



Explanatory Notes

Due to statistical unreliability, summary data for groups of less than 10 are not shown.



Term: Fall 2024-2025 Network: Alaska DEED Norms Reference Data: 2020 Norms Weeks of Instruction: 4 (Fall 2024)

Grouping: None Small Group Display: No

Language Arts: Reading

Growth: Reading 2-5 AK 2012 1.1 / AK English/Language Arts Standards: 2012

| Summary | |
|---|-------|
| Total Number of Students With Valid Growth Scores | 7,168 |
| Mean RIT Score | 199.9 |
| Standard Deviation | 18.7 |
| Network Grade-Level Mean RIT | 199.9 |
| Students At or Above Network Grade-Level Mean RIT | 3,939 |
| Grade-Level Mean RIT | 204.5 |
| Students At or Above Grade-Level Mean RIT | 3,233 |

| | | | LoAvg Avg %ile 21-40 %ile 41-60 | | | HiAvg %ile 61-80 | | Hi %ile > 80 | | |
|--|-------|------------------|------------------------------------|-----------------------|-------|-----------------------|-------|-----------------------|-------|-----------------------|
| Overall Performance | count | % | count | % | count | % | count | % | count | % |
| Growth: Reading 2-5 AK 2012 1.1 / AK English/Language Arts Standards: 2012 | 2,127 | l _{30%} | 1.192 | l I _{17%} | 1.214 | l l _{17%} | 1.445 | l I _{20%} | 1.190 | l l _{17%} |
| | 2,127 | | 1,102 | l | ., | 11 /0 | 1,110 | l | 1,100 | |

| Mean RIT Score | Std Dev |
|----------------------|---------|
| (+/- Smp Err) | |
| 200 -200 -200 | 18.7 |

| Instructional Area RIT Range | | | | | | | | | | |
|------------------------------|-------|------------|-------|-----|-------|-----------------|-------|------------|-------|-----------------|
| Literary Text | 2,141 | l 30% l | 1,240 | 17% | 1,187 | l 17% l | 1,334 | l 19% l | 1,266 | 18% |
| Informational Text | 2,230 | 31% | 1,258 | 18% | 1,226 | l 17% | 1,335 | 19% | 1,119 | l l 16% l |
| Vocabulary | 2,003 | l 28% l | 1,147 | 16% | 1,294 | l l 18% l | 1,486 | l 21% | 1,238 | 17% |

| 200- 200 -201 | 19.2 |
|----------------------|------|
| 199- 199 -199 | 19.7 |
| 200- 200 -201 | 20.1 |

Explanatory Notes

Due to statistical unreliability, summary data for groups of less than 10 are not shown.



Term: Fall 2024-2025 Network: Alaska DEED Norms Reference Data: 2020 Norms Weeks of Instruction: 4 (Fall 2024)

Grouping: None Small Group Display: No

Language Arts: Language Usage

Growth: Language 2+ AK 2012 1.1 / AK English/Language Arts Standards: 2012

| Summary | |
|---|-------|
| Total Number of Students With Valid Growth Scores | 3,606 |
| Mean RIT Score | 196.9 |
| Standard Deviation | 18.1 |
| Network Grade-Level Mean RIT | 196.9 |
| Students At or Above Network Grade-Level Mean RIT | 2,056 |
| Grade-Level Mean RIT | 204.2 |
| Students At or Above Grade-Level Mean RIT | 1,375 |

| | L %ile | o < 21 | - | Avg 21-40 | | vg 41-60 | | lvg 61-80 | F %ile | li > 80 |
|--|-----------|------------------|-------|-----------------------|-------|-----------------------|-------|------------------|-----------|------------------|
| Overall Performance | count | % | count | % | count | % | count | % | count | % |
| Growth: Language 2+ AK 2012 1.1 / AK English/Language Arts Standards: 2012 | 1,249 | l _{35%} | 549 | l I _{15%} | 762 | l I _{21%} | 616 | l _{17%} | 430 | l _{12%} |
| | 1,240 | 1 | 040 | I 1070 | 702 | l - 1/0 | 010 | l '',' | 400 | 1270 |

| Mean RIT Score | Std Dev |
|----------------------|---------|
| (+/- Smp Err) | |
| 197- 197 -197 | 18.1 |

| Instructional Area RIT Range | | | | | | | | | | |
|---|-------|-------|-----|------------|-----|-----------------|-----|------------|-----|-----------------|
| Writing: Write, Revise Texts for Purpose and Audience | 1,292 | 36% | 623 | l 17% | 664 | l 18% l | 615 | l 17% | 412 | l l 11% l |
| Language: Understand, Edit for Grammar, Usage | 1,096 | 30% | 644 | l 18% | 706 | l 20% l | 671 | l 19% | 489 | 14% |
| Language: Understand, Edit for Mechanics | 1,286 | l 36% | 564 | l 16% l | 590 | l l 16% l | 619 | l l 17% | 547 | 15% |

| 196- 196 -197 | 18.4 |
|----------------------|------|
| 198- 198 -198 | 19.2 |
| 196- 197 -197 | 20.3 |

Explanatory Notes

Custom Grade Report

Due to statistical unreliability, summary data for groups of less than 10 are not shown.



Term: Fall 2024-2025 Network: Alaska DEED Norms Reference Data: 2020 Norms Weeks of Instruction: 4 (Fall 2024)

Grouping: None Small Group Display: No

Math: Math K-12

Growth: Math 6+ AK 2012 1.1 / AK Mathematics Standards: 2012

| Summary | |
|---|-------|
| Total Number of Students With Valid Growth Scores | 7,312 |
| Mean RIT Score | 208.5 |
| Standard Deviation | 16.3 |
| Network Grade-Level Mean RIT | 208.5 |
| Students At or Above Network Grade-Level Mean RIT | 3,501 |
| Grade-Level Mean RIT | 214.7 |
| Students At or Above Grade-Level Mean RIT | 2,428 |

| | L %ile | | | Avg 21-40 | Av %ile | vg 41-60 | HiA %ile 6 | | H %ile | li > 80 |
|--|-----------|-------|-------|--------------|------------|-------------|---------------|-------|-----------|------------|
| Overall Performance | count | % | count | % | count | % | count | % | count | % |
| Growth: Math 6+ AK 2012 1.1 / AK Mathematics Standards: 2012 | 2,336 | 32% | 1.876 | l 1 26% | 1.268 | l l 17% | 1.029 I | 14% | 803 | 11% |
| | 2,330 | JZ /0 | 1,570 | 2070 | 1,200 | . 1770 | 1,029 | 1-7/0 | 000 | 1170 |

| Mean RIT Score | Std Dev |
|----------------------|---------|
| (+/- Smp Err) | |
| 208 -209 -209 | 16.3 |

| Instructional Area RIT Range | | | | | | | | | | |
|-------------------------------------|-------|---------------|-------|---------------|-------|-----------------|-------|------------|-------|----------------|
| Operations and Algebraic Thinking | 2,499 | 34% | 1,790 | 24% | 1,118 | l 15% l | 1,002 | l 14% | 903 | 12% |
| The Real and Complex Number Systems | 2,388 | 33% | 1,649 | 23% | 1,187 | l 16% l | 1,177 | l 16% | 911 | 12% |
| Geometry | 1,607 | 22% | 1,841 | 25% | 1,688 | l 23% l | 1,147 | l 16% | 1,029 | 14% |
| Statistics and Probability | 2,481 | 34% | 1,925 | 26% | 1,337 | l l 18% l | 986 | l 13% l | 583 | l l 8% l |

| 207 -207 -207 | 18.7 |
|----------------------|------|
| 208- 208 -209 | 18.7 |
| 212 -212 -213 | 17.5 |
| 206- 206 -206 | 18.4 |

Explanatory Notes

Custom Grade Report

Due to statistical unreliability, summary data for groups of less than 10 are not shown.



Fall 2024-2025 Term:

Network: Alaska DEED

Norms Reference Data: 2020 Norms 4 (Fall 2024) Weeks of Instruction:

None **Grouping: Small Group Display:** No

Language Arts: Reading

Growth: Reading 6+ AK 2012 1.1 / AK English/Language Arts Standards: 2012

| Summary | |
|---|-------|
| Total Number of Students With Valid Growth Scores | 7,281 |
| Mean RIT Score | 206.2 |
| Standard Deviation | 17.2 |
| Network Grade-Level Mean RIT | 206.2 |
| Students At or Above Network Grade-Level Mean RIT | 3,823 |
| Grade-Level Mean RIT | 210.2 |
| Students At or Above Grade-Level Mean RIT | 3,160 |

| | L %ile | o < 21 | | Avg 21-40 | Av %ile | vg 41-60 | Hi <i>A</i> %ile (| Avg 61-80 | H %ile | |
|---|-----------|-----------|-------|-----------------------|------------|-----------------------|-----------------------|-----------------------|-----------|-----|
| Overall Performance | count | % | count | % | count | % | count | % | count | % |
| Growth: Reading 6+ AK 2012 1.1 / AK English/Language Arts Standards: 2012 | 1,964 | l 27% | 1,393 | l I _{19%} | 1,377 | l I _{19%} | 1.475 | l I _{20%} | 1,072 | 15% |
| | 1,001 | | 1,000 | | 1,077 | l | 1,170 | l | 1,072 | |

| Mean RIT Score | Std Dev |
|----------------------|---------|
| (+/- Smp Err) | |
| 206 -206 -206 | 17.2 |

| Instructional Area RIT Range | | | | | | | | | | |
|------------------------------|-------|---------------|-------|------------|-------|------------|-------|-----|---------|-------|
| Literary Text | 2,069 | l 28% | 1,286 | l 18% | 1,353 | l 19% l | 1,493 | 21% | 1,080 l | 15% |
| Informational Text | 2,145 | 29% | 1,422 | 20% | 1,336 | l 18% | 1,305 | 18% | 1,073 | l 15% |
| Vocabulary | 1,797 | 25% | 1,405 | l 19% l | 1,363 | l 19% l | 1,510 | 21% | 1,206 | l 17% |

| 206- 206 -206 | 18.0 |
|----------------------|------|
| 205 -205 -205 | 18.2 |
| 207- 207 -207 | 18.9 |

Explanatory Notes

Due to statistical unreliability, summary data for groups of less than 10 are not shown.



Term: Fall 2024-2025 Network: Alaska DEED Norms Reference Data: 2020 Norms Weeks of Instruction: 4 (Fall 2024)

Grouping: None Small Group Display: No

Language Arts: Language Usage

Growth: Language 2+ AK 2012 1.1 / AK English/Language Arts Standards: 2012

| Summary | |
|---|-------|
| Total Number of Students With Valid Growth Scores | 3,894 |
| Mean RIT Score | 204.0 |
| Standard Deviation | 17.5 |
| Network Grade-Level Mean RIT | 204.0 |
| Students At or Above Network Grade-Level Mean RIT | 2,187 |
| Grade-Level Mean RIT | 209.4 |
| Students At or Above Grade-Level Mean RIT | 1,615 |

| | Lo %ile < 21 | | LoAvg %ile 21-40 | | Avg %ile 41-60 | | HiAvg %ile 61-80 | | Hi %ile > 80 | |
|--|-----------------|------------------|---------------------|-----------------------|-------------------|------------------|---------------------|----------|-----------------|----------|
| Overall Performance | count | % | count | % | count | % | count | % | count | % |
| Growth: Language 2+ AK 2012 1.1 / AK English/Language Arts Standards: 2012 | 1,161 | l _{30%} | 744 | l I _{19%} | 714 | l _{18%} | 682 | l 18% | 593 | l 15% |
| | ĺ | | | | | | | | | |

| Mean RIT Score | Std Dev |
|----------------------|---------|
| (+/- Smp Err) | |
| 204 -204 -204 | 17.5 |

| Instructional Area RIT Range | | | | | | | | | | |
|---|-------|-------|-----|-----|-----|---------------|-----|-----------------|-----|---------------|
| Writing: Write, Revise Texts for Purpose and Audience | 1,221 | 31% | 734 | 19% | 687 | 18% | 713 | 18% | 539 | 14% |
| Language: Understand, Edit for Grammar, Usage | 1,187 | 30% | 743 | 19% | 658 | 17% | 684 | 18% | 622 | 16% |
| Language: Understand, Edit for Mechanics | 1,143 | l 29% | 698 | 18% | 708 | 18% | 675 | l l 17% l | 670 | 17% |

| 204 -204 -204 | 18.0 |
|----------------------|------|
| 204- 204 -204 | 18.7 |
| 204- 205 -205 | 19.5 |

Explanatory Notes

Custom Grade Report

Due to statistical unreliability, summary data for groups of less than 10 are not shown.



Term: Fall 2024-2025 Network: Alaska DEED Norms Reference Data: 2020 Norms Weeks of Instruction: 4 (Fall 2024)

Grouping: None Small Group Display: No

Math: Math K-12

Growth: Math 6+ AK 2012 1.1 / AK Mathematics Standards: 2012

| Summary | |
|---|-------|
| Total Number of Students With Valid Growth Scores | 7,294 |
| Mean RIT Score | 214.9 |
| Standard Deviation | 17.7 |
| Network Grade-Level Mean RIT | 214.9 |
| Students At or Above Network Grade-Level Mean RIT | 3,660 |
| Grade-Level Mean RIT | 220.2 |
| Students At or Above Grade-Level Mean RIT | 2,841 |

| | Lo %ile < 21 | | LoAvg %ile 21-40 | | Avg %ile 41-60 | | HiAvg %ile 61-80 | | Hi %ile > 80 | |
|--|-----------------|---------|---------------------|------------|-------------------|------------|---------------------|------|-----------------|----------|
| Overall Performance | count | % | count | % | count | % | count | % | count | % |
| Growth: Math 6+ AK 2012 1.1 / AK Mathematics Standards: 2012 | 2 240 | 240/ | 4 504 |] | 4.050 | 470/ | 4 000 | 100/ | 000 | 100/ |
| | 2,249 | 31% | 1,581 | l 22% l | 1,250 | l 17% I | 1,286 | 18% | 928 | 13% I |

| Mean RIT Score | Std Dev |
|----------------------|---------|
| (+/- Smp Err) | |
| 215 -215 -215 | 17.7 |

19.8

20.1

17.0

21.5

| Instructional Area RIT Range | | | | | | | | | | | |
|-------------------------------------|-------|-----------------|-------|-----------------|-------|-----------------|-------|------------|-------|-----------------|----------------------|
| Operations and Algebraic Thinking | 2,309 | 32% | 1,386 | 19% | 1,299 | 18% | 1,359 | l 19% | 941 | l l 13% l | 214- 214 -214 |
| The Real and Complex Number Systems | 2,402 | 33% | 1,432 | 20% | 1,201 | 16% | 1,198 | l 16% | 1,061 | 15% | 214- 214- 215 |
| Geometry | 1,655 | 23% | 1,884 | 26% | 1,503 | l l 21% l | 1,355 | l 19% l | 897 | l l 12% l | 217 -217 -217 |
| Statistics and Probability | 2,381 | l l 33% l | 1,533 | l l 21% l | 1,237 | 17% | 1,083 | l 15% | 1,060 | l l 15% l | 214- 214 -214 |

Explanatory Notes

Due to statistical unreliability, summary data for groups of less than 10 are not shown.



Term: Fall 2024-2025 Network: Alaska DEED Norms Reference Data: 2020 Norms Weeks of Instruction: 4 (Fall 2024)

Grouping: None **Small Group Display:** No

Language Arts: Reading

Growth: Reading 6+ AK 2012 1.1 / AK English/Language Arts Standards: 2012

| Summary | |
|---|-------|
| Total Number of Students With Valid Growth Scores | 7,322 |
| Mean RIT Score | 210.4 |
| Standard Deviation | 16.4 |
| Network Grade-Level Mean RIT | 210.4 |
| Students At or Above Network Grade-Level Mean RIT | 3,806 |
| Grade-Level Mean RIT | 214.2 |
| Students At or Above Grade-Level Mean RIT | 3,122 |

| | L %ile | | Lo <i>l</i> %ile | Avg 21-40 | Av %ile | • | Hi <i>A</i> %ile (| lvg 61-80 | H %ile | |
|---|-----------|---------------------|---------------------|-----------------------|------------|-----------------------|-----------------------|----------------------|-----------|------|
| Overall Performance | count | % | count | % | count | % | count | % | count | % |
| Growth: Reading 6+ AK 2012 1.1 / AK English/Language Arts Standards: 2012 | 2,026 | l _{28%} | 1.392 | l l _{19%} | 1.471 | l I _{20%} | 1,352 | l 1 _{8%} | 1,081 | 15% |
| | 2,020 | 2070 | 1,002 | | 1,471 | 2070 | 1,002 | | 1,001 | 1070 |

| Mean RIT Score | Std Dev |
|----------------------|---------|
| (+/- Smp Err) | |
| 210 -210- 211 | 16.4 |

| Instructional Area RIT Range | | | | | | | | | | |
|------------------------------|-------|-----|-------|------------|-------|---------------|-------|------------|-------|---------------|
| Literary Text | 2,027 | 28% | 1,427 | l 19% l | 1,467 | 20% | 1,334 | l 18% l | 1,067 | 15% |
| Informational Text | 2,116 | 29% | 1,391 | 19% | 1,439 | 20% | 1,336 | 18% | 1,040 | 14% |
| Vocabulary | 1,876 | 26% | 1,431 | l 20% l | 1,374 | l 19% l | 1,352 | l 18% | 1,289 | l 18% l |

| 210 -210 -210 | 17.4 |
|----------------------|------|
| 209- 209 -210 | 17.5 |
| 211- 211 -212 | 18.1 |

Explanatory Notes

Custom Grade Report

Due to statistical unreliability, summary data for groups of less than 10 are not shown.



Term: Fall 2024-2025 Network: Alaska DEED Norms Reference Data: 2020 Norms Weeks of Instruction: 4 (Fall 2024)

Grouping: None Small Group Display: No

Language Arts: Language Usage

Growth: Language 2+ AK 2012 1.1 / AK English/Language Arts Standards: 2012

| Summary | |
|---|-------|
| Total Number of Students With Valid Growth Scores | 3,808 |
| Mean RIT Score | 207.5 |
| Standard Deviation | 17.5 |
| Network Grade-Level Mean RIT | 207.5 |
| Students At or Above Network Grade-Level Mean RIT | 2,114 |
| Grade-Level Mean RIT | 212.6 |
| Students At or Above Grade-Level Mean RIT | 1,662 |

| | L %ile | | Lo/ %ile | Avg 21-40 | Av %ile | | | Avg 61-80 | | li > 80 |
|--|-----------|-----|-------------|----------------------|------------|-----|-------|--------------|-------|------------|
| Overall Performance | count | % | count | % | count | % | count | % | count | % |
| Growth: Language 2+ AK 2012 1.1 / AK English/Language Arts Standards: 2012 | 1,139 | 30% | 692 | l 1 _{8%} | 697 | 18% | 755 | 20% | 525 | 14% |
| | | | | | | | | | | |

| Mean RIT Score | Std Dev |
|----------------------|---------|
| (+/- Smp Err) | |
| 207 -208- 208 | 17.5 |

| Instructional Area RIT Range | | | | | | | | | | |
|---|-------|---------|-----|------------|-----|---------|-----|---------|-----|------------|
| Writing: Write, Revise Texts for Purpose and Audience | | | | | | | | | | |
| | 1,133 | 30% | 690 | l 18% l | 643 | 17% | 771 | 20% | 571 | l 15% l |
| Language: Understand, Edit for Grammar, Usage | | | | | | | | / | | |
| | 1,128 | 30% | 661 | 17% | 686 | 18% | 773 | 20% | 560 | l 15% l |
| Language: Understand, Edit for Mechanics | | | | | | | | | | |
| | 1,065 | 28% | 718 | 19% | 739 | 19% | 720 | 19% | 566 | 15% |
| | | | | | | | | | | |

| 208- 208 -208 | 18.5 |
|----------------------|------|
| 207 -207 -208 | 18.5 |
| 208- 208 -208 | 18.9 |

Explanatory Notes

Custom Grade Report

Due to statistical unreliability, summary data for groups of less than 10 are not shown.



Term: Fall 2024-2025 Network: Alaska DEED Norms Reference Data: 2020 Norms Weeks of Instruction: 4 (Fall 2024)

Grouping: None **Small Group Display:** No

Math: Math K-12

Growth: Math 6+ AK 2012 1.1 / AK Mathematics Standards: 2012

| Summary | |
|---|-------|
| Total Number of Students With Valid Growth Scores | 7,089 |
| Mean RIT Score | 220.2 |
| Standard Deviation | 18.7 |
| Network Grade-Level Mean RIT | 220.2 |
| Students At or Above Network Grade-Level Mean RIT | 3,501 |
| Grade-Level Mean RIT | 224.9 |
| Students At or Above Grade-Level Mean RIT | 2,921 |

| | Lo %ile < 21 | | • | | Avg HiAvg %ile 41-60 %ile 61-80 | | | Hi %ile > 80 | | |
|--|-----------------|-----|-------|-----|------------------------------------|-------|-------|-----------------|-------|-----|
| Overall Performance | count | % | count | % | count | % | count | % | count | % |
| Growth: Math 6+ AK 2012 1.1 / AK Mathematics Standards: 2012 | 2,125 | 30% | 1,436 | 20% | 1,326 | l 19% | 1,235 | 17% | 967 | 14% |

| Mean RIT Score | Std Dev |
|----------------------|---------|
| (+/- Smp Err) | |
| 220 -220 -220 | 18.7 |

20.3

20.9

19.3

21.3

| Instructional Area RIT Range | | | | | | | | | | | |
|-------------------------------------|-------|------------|-------|------------|-------|------------|-------|------------|-------|------------|----------------------|
| Operations and Algebraic Thinking | 0.000 | 1 000/ | 4.554 | 000/ | 4.007 | 400/ | 4.000 | 470/ | 040 | 400/ | 040 040 000 |
| | 2,098 | l 30% l | 1,554 | 22% | 1,267 | l 18% l | 1,230 | 17% | 940 | l 13% l | 219 -219 -220 |
| The Real and Complex Number Systems | | 1 000/ | 4.070 | 100/ | 4.005 | 100/ | 4.045 | 100/ | 4 400 | 400/ | 004 004 004 |
| | 2,016 | l 28% l | 1,373 | l 19% l | 1,335 | 19% | 1,245 | 18% | 1,120 | l 16% l | 221 -221 -221 |
| Geometry | | 1 000/ | 4 450 | 000/ | 4.050 | 100/ | 4 000 | 470/ | 4 404 | 100/ | 004 004 004 |
| | 2,075 | l 29% l | 1,452 | l 20% l | 1,259 | l 18% l | 1,202 | 17% | 1,101 | l 16% l | 221 -221 -221 |
| Statistics and Probability | | | | 0.407 | | | | 400/ | | 4.40/ | |
| | 1,907 | l 27% l | 1,467 | 21% | 1,504 | l 21% l | 1,244 | l 18% l | 967 | l 14% | 220 -220- 220 |

Explanatory Notes

Custom Grade Report

Due to statistical unreliability, summary data for groups of less than 10 are not shown.



Term: Fall 2024-2025 Network: Alaska DEED Norms Reference Data: 2020 Norms Weeks of Instruction: 4 (Fall 2024)

Grouping: None Small Group Display: No

Language Arts: Reading

Growth: Reading 6+ AK 2012 1.1 / AK English/Language Arts Standards: 2012

| Summary | |
|---|-------|
| Total Number of Students With Valid Growth Scores | 7,225 |
| Mean RIT Score | 214.1 |
| Standard Deviation | 15.8 |
| Network Grade-Level Mean RIT | 214.1 |
| Students At or Above Network Grade-Level Mean RIT | 3,679 |
| Grade-Level Mean RIT | 218.0 |
| Students At or Above Grade-Level Mean RIT | 3,172 |

| | | Lo LoAvg %ile < 21 %ile 21-40 | | | | | HiAvg %ile 61-80 | | | li > 80 |
|---|-------|----------------------------------|-------|---------------------------|-------|-----|---------------------|-----|-------|------------|
| Overall Performance | count | % | count | % | count | % | count | % | count | % |
| Growth: Reading 6+ AK 2012 1.1 / AK English/Language Arts Standards: 2012 | 1,817 | 25% | 1,561 | l _{22%} | 1,474 | 20% | 1,493 | 21% | 880 | 12% |

| Mean RIT Score | Std Dev |
|----------------------|---------|
| (+/- Smp Err) | |
| 214 -214 -214 | 15.8 |

| Instructional Area RIT Range | | | | | | | | | | |
|------------------------------|-------|---------------|-------|------------|-------|---------------|-------|---------------|-------|-------|
| Literary Text | 1,977 | 27% | 1,603 | 22% | 1,428 | 20% | 1,333 | l 18% | 884 | l 12% |
| Informational Text | 1,936 | 27% | 1,582 | 22% | 1,471 | 20% | 1,410 | 20% | 826 | 11% |
| Vocabulary | 1,761 | 24% | 1,375 | l 19% l | 1,369 | 19% | 1,657 | 23% | 1,063 | l 15% |

| 213 -213 -213 | 17.0 |
|----------------------|------|
| 213- 213 -213 | 16.9 |
| 215- 216 -216 | 17.3 |

Explanatory Notes

Custom Grade Report

Due to statistical unreliability, summary data for groups of less than 10 are not shown.



Fall 2024-2025 Term: Network: Alaska DEED

Norms Reference Data: 2020 Norms 4 (Fall 2024) Weeks of Instruction:

None **Grouping: Small Group Display:** No

Language Arts: Language Usage

Growth: Language 2+ AK 2012 1.1 / AK English/Language Arts Standards: 2012

| Summary | |
|---|-------|
| Total Number of Students With Valid Growth Scores | 3,739 |
| Mean RIT Score | 210.4 |
| Standard Deviation | 17.0 |
| Network Grade-Level Mean RIT | 210.4 |
| Students At or Above Network Grade-Level Mean RIT | 2,042 |
| Grade-Level Mean RIT | 215.5 |
| Students At or Above Grade-Level Mean RIT | 1,569 |

| | L %ile | | Lo/ %ile | Avg 21-40 | Av %ile | vg 41-60 | HiAvg %ile 61-80 | | Hi %ile > 80 | |
|--|-----------|-----|-------------|--------------|------------|------------------|---------------------|-----------------------|-----------------|-----------------------|
| Overall Performance | count | % | count | % | count | % | count | % | count | % |
| Growth: Language 2+ AK 2012 1.1 / AK English/Language Arts Standards: 2012 | 1,105 | 30% | 681 | l 18% | 758 | l _{20%} | 732 | l I _{20%} | 463 | l I _{12%} |
| | 1,100 | | | | | | | | | 1 |

| Mean RIT Score | Std Dev |
|----------------------|---------|
| (+/- Smp Err) | |
| 210 -210 -211 | 17.0 |

| Instructional Area RIT Range | | | | | | | | | | |
|---|-------|-------|------|-------|-----|------------|-----|------------|-----|-----------------|
| Writing: Write, Revise Texts for Purpose and Audience | 1,200 | 32% | 629 | 17% | 643 | l 17% | 700 | 19% | 567 | l 15% |
| Language: Understand, Edit for Grammar, Usage | 1,115 | 30% | 702 | 19% | 740 | 20% | 685 | 18% | 497 | l 1 13% |
| Language: Understand, Edit for Mechanics | 960 | l 26% | 754 | l 20% | 780 | l l 21% | 736 | l l 20% | 509 | I I I 14% |
| | 300 | 2070 | 7 34 | 2070 | 700 | 1 21/0 | 730 | 2070 | 509 | 1470 |

| 210- 210 -211 | 18.4 |
|----------------------|------|
| 210- 210 -210 | 17.8 |
| 211- 211 -212 | 18.2 |

Explanatory Notes

Custom Grade Report

Due to statistical unreliability, summary data for groups of less than 10 are not shown.



Term: Fall 2024-2025 Network: Alaska DEED Norms Reference Data: 2020 Norms Weeks of Instruction: 4 (Fall 2024)

Grouping:

Small Group Display:

struction: 4 (Fall 2024) None

No

Math: Math K-12

Growth: Math 6+ AK 2012 1.1 / AK Mathematics Standards: 2012

| Summary | |
|---|-------|
| Total Number of Students With Valid Growth Scores | 6,115 |
| Mean RIT Score | 223.9 |
| Standard Deviation | 19.3 |
| Network Grade-Level Mean RIT | 223.8 |
| Students At or Above Network Grade-Level Mean RIT | 3,093 |
| Grade-Level Mean RIT | 226.4 |
| Students At or Above Grade-Level Mean RIT | 2,671 |

| | Lo %ile < 21 | | LoAvg %ile 21-40 | | Avg %ile 41-60 | | Hi <i>A</i> %ile (| lvg 61-80 | Hi %ile > 80 | |
|--|-----------------|-----|---------------------|-----------------|-------------------|-----------------|-----------------------|--------------|-----------------|-------|
| Overall Performance | count | % | count | % | count | % | count | % | count | % |
| Growth: Math 6+ AK 2012 1.1 / AK Mathematics Standards: 2012 | 1,433 | 23% | 1,316 | l l 22% l | 1,317 | l l 22% l | 1,076 | l 18% | 973 | l 16% |

| Mean RIT Score | Std Dev |
|----------------------|---------|
| (+/- Smp Err) | |
| 224- 224 -224 | 19.3 |

| Instructional Area RIT Range | | | | | | | | | | | | |
|-------------------------------------|-------|-----------------|-------|-----------------|-------|-----------------|-------|------------|-------|-------|----------------------|------|
| Operations and Algebraic Thinking | 1,440 | 24% | 1,315 | 22% | 1,218 | 20% | 1,147 | l 19% l | 995 | l 16% | 224 -224 -224 | 21.0 |
| The Real and Complex Number Systems | 1,585 | 26% | 1,296 | 21% | 1,118 | 18% | 1,069 | 17% | 1,047 | l 17% | 223 -223 -224 | 21.1 |
| Geometry | 1,349 | 22% | 1,322 | 22% | 1,235 | 20% | 1,234 | 20% | 974 | l 16% | 225 -225 -225 | 19.4 |
| Statistics and Probability | 1,503 | l l 25% l | 1,234 | l l 20% l | 1,194 | l l 20% l | 1,186 | l 19% | 998 | l 16% | 224- 224 -224 | 22.3 |

Explanatory Notes

Custom Grade Report

Due to statistical unreliability, summary data for groups of less than 10 are not shown.



Term: Fall 2024-2025 Network: Alaska DEED Norms Reference Data: 2020 Norms Weeks of Instruction: 4 (Fall 2024)

Grouping: None Small Group Display: No

Language Arts: Reading

Growth: Reading 6+ AK 2012 1.1 / AK English/Language Arts Standards: 2012

| Summary | |
|---|-------|
| Total Number of Students With Valid Growth Scores | 5,921 |
| Mean RIT Score | 216.2 |
| Standard Deviation | 15.6 |
| Network Grade-Level Mean RIT | 216.2 |
| Students At or Above Network Grade-Level Mean RIT | 2,979 |
| Grade-Level Mean RIT | 218.9 |
| Students At or Above Grade-Level Mean RIT | 2,706 |

| | L %ile | | Lo/ %ile | Avg 21-40 | Av %ile | vg 41-60 | Hi <i>A</i> %ile (| Avg 61-80 | H %ile | |
|---|-----------|-----|-------------|---------------|------------|---------------|-----------------------|---------------|-----------|-----|
| Overall Performance | count | % | count | % | count | % | count | % | count | % |
| Growth: Reading 6+ AK 2012 1.1 / AK English/Language Arts Standards: 2012 | 1,177 | 20% | 1,480 | l 25% l | 1,269 | l 21% l | 1,340 | l 23% l | 655 | 11% |

| Mean RIT Score | Std Dev |
|----------------------|---------|
| (+/- Smp Err) | |
| 216 -216 -216 | 15.6 |

| Instructional Area RIT Range | | | | | | | | | | |
|------------------------------|-------|-------|-------|-----|-------|---------------|-------|-----|-----|-----------------|
| Literary Text | 1,373 | l 23% | 1,447 | 24% | 1,294 | l 22% l | 1,132 | 19% | 675 | l l 11% l |
| Informational Text | 1,162 | 20% | 1,489 | 25% | 1,402 | 24% | 1,241 | 21% | 627 | l 11% l |
| Vocabulary | 1,120 | l 19% | 1,309 | 22% | 1,283 | 22% | 1,339 | 23% | 870 | l l 15% l |

| 215 -215 -215 | 17.1 |
|----------------------|------|
| 216- 216 -216 | 16.2 |
| 217 -218 -218 | 17.4 |

Explanatory Notes

Due to statistical unreliability, summary data for groups of less than 10 are not shown.



Term: Fall 2024-2025 Network: Alaska DEED Norms Reference Data: 2020 Norms Weeks of Instruction: 4 (Fall 2024)

Grouping: None Small Group Display: No

Language Arts: Language Usage

Growth: Language 2+ AK 2012 1.1 / AK English/Language Arts Standards: 2012

| Summary | |
|---|-------|
| Total Number of Students With Valid Growth Scores | 3,091 |
| Mean RIT Score | 212.3 |
| Standard Deviation | 17.0 |
| Network Grade-Level Mean RIT | 212.3 |
| Students At or Above Network Grade-Level Mean RIT | 1,579 |
| Grade-Level Mean RIT | 216.7 |
| Students At or Above Grade-Level Mean RIT | 1,291 |

| | L %ile | | | Avg 21-40 | | vg 41-60 | Hi <i>A</i> %ile (| | H %ile | |
|--|-----------|------|-------|-----------------------|-------|-----------------------|-----------------------|-----|-----------|------------------|
| Overall Performance | count | % | count | % | count | % | count | % | count | % |
| Growth: Language 2+ AK 2012 1.1 / AK English/Language Arts Standards: 2012 | 875 | 28% | 637 | l I _{21%} | 544 | l I _{18%} | ₅₈₀ I | 19% | 455 | l _{15%} |
| | | 2570 | 337 | I / ° | *** | l .5,0 | 550 | | .50 | .570 |

| Mean RIT Score | Std Dev |
|----------------------|---------|
| (+/- Smp Err) | |
| 212 -212 -213 | 17.0 |

| Instructional Area RIT Range | | | | | | | | | | |
|---|-------|---------------|-----|------------|-----|------------|-----|-------|-----|---------------|
| Writing: Write, Revise Texts for Purpose and Audience | 1,060 | l 34% | 585 | l 19% l | 486 | l 16% l | 458 | l 15% | 502 | 16% |
| Language: Understand, Edit for Grammar, Usage | 917 | 30% | 571 | l 18% | 555 | l 18% l | 592 | l 19% | 456 | 15% |
| Language: Understand, Edit for Mechanics | 688 | 22% | 597 | l 19% l | 706 | l 23% l | 660 | l 21% | 440 | 14% |

| 211- 211 -212 | 19.1 |
|----------------------|------|
| 212- 212 -212 | 18.0 |
| 214- 214 -214 | 17.7 |

Explanatory Notes

Due to statistical unreliability, summary data for groups of less than 10 are not shown.