

Winter 2024-2025 Term:

Network: Alaska DEED

Norms Reference Data: 2020 Norms Weeks of Instruction:

Small Group Display:

Grouping:

20 (Winter 2025)

No

None

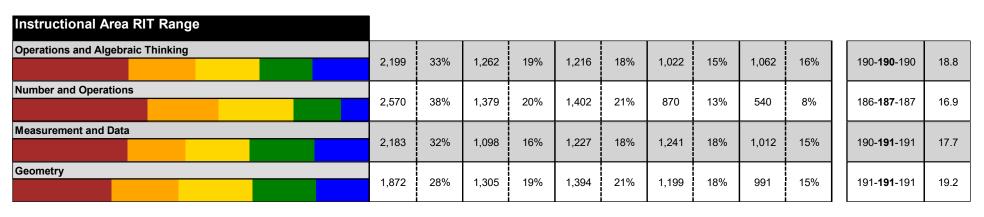
Math: Math K-12

Growth: Math 2-5 AK 2012 1.1 / AK Mathematics Standards: 2012

Summary	
Total Number of Students With Valid Growth Scores	6,761
Mean RIT Score	189.0
Standard Deviation	15.7
Network Grade-Level Mean RIT	189.0
Students At or Above Network Grade-Level Mean RIT	3,757
Grade-Level Mean RIT	196.2
Students At or Above Grade-Level Mean RIT	2,265

		o < 21		Avg 21-40		vg 41-60		lvg 61-80	F %ile	li > 80
Overall Performance	count	%	count	%	count	%	count	%	count	%
Growth: Math 2-5 AK 2012 1.1 / AK Mathematics Standards: 2012	2,248	33%	1,362	20%	1,337	20%	1,173	17%	641	9%

Mean RIT Score	Std Dev
(+/- Smp Err)	
189- 189 -189	15.7



Explanatory Notes

Due to statistical unreliability, summary data for groups of less than 10 are not shown.



Winter 2024-2025 Term:

Network: Alaska DEED

Norms Reference Data: 2020 Norms Weeks of Instruction:

20 (Winter 2025)

None **Grouping: Small Group Display:** No

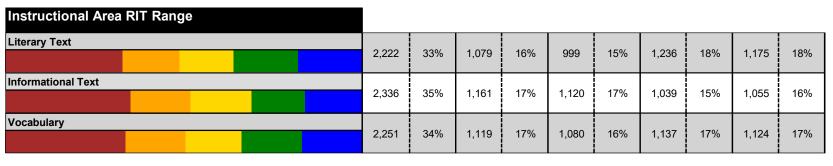
Language Arts: Reading

Growth: Reading 2-5 AK 2012 1.1 / AK English/Language Arts Standards: 2012

Summary	
Total Number of Students With Valid Growth Scores	6,711
Mean RIT Score	187.6
Standard Deviation	18.5
Network Grade-Level Mean RIT	187.6
Students At or Above Network Grade-Level Mean RIT	3,521
Grade-Level Mean RIT	193.9
Students At or Above Grade-Level Mean RIT	2,742

	Lo %ile < 21				Avg %ile 41-60		HiAvg %ile 61-80		Hi %ile > 80	
Overall Performance	count	%	count	%	count	%	count	%	count	%
Growth: Reading 2-5 AK 2012 1.1 / AK English/Language Arts Standards: 2012	2,326	35%	1,093	16%	1,044	16%	1.154	17%	1,094	16%
	2,020	0070	1,000	1070	1,011	1070	1,101	17,0	1,001	1070

Mean RIT Score	Std Dev
(+/- Smp Err)	
187- 188 -188	18.5



188- 188 -189	19.3
186 -187 -187	19.5
187- 188 -188	19.7

Explanatory Notes

Due to statistical unreliability, summary data for groups of less than 10 are not shown.



Winter 2024-2025 Term:

Network: Alaska DEED

Norms Reference Data: 2020 Norms Weeks of Instruction:

20 (Winter 2025)

None **Grouping: Small Group Display:** No

Language Arts: Language Usage

Growth: Language 2+ AK 2012 1.1 / AK English/Language Arts Standards: 2012

Summary	
Total Number of Students With Valid Growth Scores	3,240
Mean RIT Score	186.2
Standard Deviation	17.4
Network Grade-Level Mean RIT	186.2
Students At or Above Network Grade-Level Mean RIT	1,751
Grade-Level Mean RIT	195.1
Students At or Above Grade-Level Mean RIT	1,089

		.o < 21		Avg 21-40		vg 41-60		\vg 61-80	F %ile	li > 80
Overall Performance	count	%	count	%	count	%	count	%	count	%
Growth: Language 2+ AK 2012 1.1 / AK English/Language Arts Standards 2012	1,244	38%	547	17%	619	19%	493	15%	337	10%
	1,211	0070		11.70	010	1070	100	1070	007	1070

Mean RIT Score	Std Dev
(+/- Smp Err)	
186 -186 -187	17.4

Instructional Area RIT Range										
Writing: Write, Revise Texts for Purpose and Audience		/						.=.,		
	1,277	39%	548	17%	533	16%	496	15%	386	12%
Language: Understand, Edit for Grammar, Usage				.=				/		
	1,195	37%	543	17%	533	16%	523	16%	446	14%
Language: Understand, Edit for Mechanics										
	1,245	38%	630	19%	614	19%	457	14%	294	9%

186- 186 -187	18.2
187- 187 -187	19.7
185 -185 -186	18.1

Explanatory Notes

Due to statistical unreliability, summary data for groups of less than 10 are not shown.



Winter 2024-2025 Term:

Network: Alaska DEED

Norms Reference Data: 2020 Norms

Weeks of Instruction:

20 (Winter 2025)

None **Grouping: Small Group Display:** No

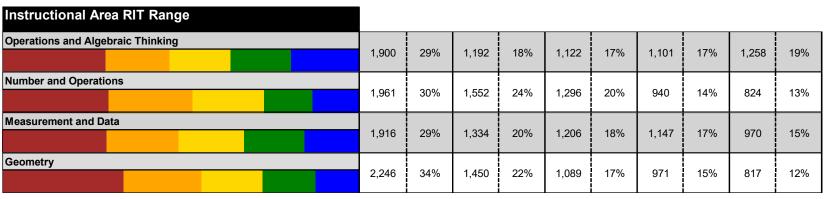
Math: Math K-12

Growth: Math 2-5 AK 2012 1.1 / AK Mathematics Standards: 2012

Summary	
Total Number of Students With Valid Growth Scores	6,573
Mean RIT Score	200.0
Standard Deviation	16.7
Network Grade-Level Mean RIT	200.0
Students At or Above Network Grade-Level Mean RIT	3,557
Grade-Level Mean RIT	206.1
Students At or Above Grade-Level Mean RIT	2,307

	Lo %ile < 21		LoAvg %ile 21-40		Avg %ile 41-60		HiAvg %ile 61-80		Hi %ile > 80	
Overall Performance	count	%	count	%	count	%	count	%	count	%
Growth: Math 2-5 AK 2012 1.1 / AK Mathematics Standards: 2012	1,910	29%	1,437	22%	1,336	20%	1,092	17%	798	12%

Mean RIT Score	Std Dev
(+/- Smp Err)	
200 -200 -200	16.7



202 -202 -202	19.5
199 -199 -200	18.2
200 -201 -201	18.2
198 -198 -199	19.8

Explanatory Notes

Due to statistical unreliability, summary data for groups of less than 10 are not shown.



Term: Winter 2024-2025

Network: Alaska DEED

Norms Reference Data: 2020 Norms
Weeks of Instruction: 20 (Winter 2025)

Grouping: None **Small Group Display:** No

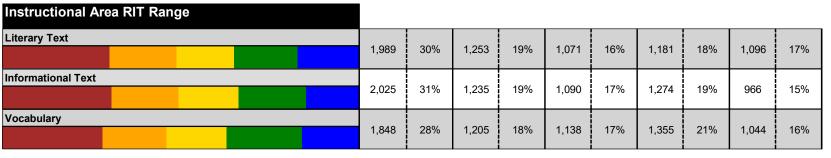
Language Arts: Reading

Growth: Reading 2-5 AK 2012 1.1 / AK English/Language Arts Standards: 2012

Summary	
Total Number of Students With Valid Growth Scores	6,590
Mean RIT Score	197.0
Standard Deviation	18.2
Network Grade-Level Mean RIT	197.0
Students At or Above Network Grade-Level Mean RIT	3,623
Grade-Level Mean RIT	202.5
Students At or Above Grade-Level Mean RIT	2,775

	Lo %ile < 21		LoAvg %ile 21-40		Avg %ile 41-60		HiAvg %ile 61-80		Hi %ile > 80	
Overall Performance	count	%	count	%	count	%	count	%	count	%
Growth: Reading 2-5 AK 2012 1.1 / AK English/Language Arts Standards: 2012	1,928	29%	1,233	19%	1,139	17%	1,267	19%	1,023	16%

Mean RIT Score	Std Dev
(+/- Smp Err)	
197- 197 -197	18.2



197- 197 -197	19.0
196 -196 -196	19.4
197 -198 -198	19.3

Explanatory Notes

Due to statistical unreliability, summary data for groups of less than 10 are not shown.



Term: Winter 2024-2025

Network: Alaska DEED

Norms Reference Data: 2020 Norms
Weeks of Instruction: 20 (Winter 2025)

Grouping: None **Small Group Display:** No

Language Arts: Language Usage

Growth: Language 2+ AK 2012 1.1 / AK English/Language Arts Standards: 2012

Summary	
Total Number of Students With Valid Growth Scores	3,282
Mean RIT Score	194.6
Standard Deviation	17.1
Network Grade-Level Mean RIT	194.6
Students At or Above Network Grade-Level Mean RIT	1,848
Grade-Level Mean RIT	202.9
Students At or Above Grade-Level Mean RIT	1,176

	L %ile	o < 21		Avg 21-40		/g 41-60	Hi <i>A</i> %ile (-	F %ile	li > 80
Overall Performance	count	%	count	%	count	%	count	%	count	%
Growth: Language 2+ AK 2012 1.1 / AK English/Language Arts Standards: 2012	1,137	35%	663	20%	605	18%	573	17%	304	9%
	1,101	0070		2070	000	1070	0.0	11 70	001	070

Mean RIT Score	Std Dev
(+/- Smp Err)	
194- 195 -195	17.1

Instructional Area RIT Range										
Writing: Write, Revise Texts for Purpose and Audience	1,133	35%	603	18%	582	18%	632	19%	332	10%
Language: Understand, Edit for Grammar, Usage	1,135	35%	659	20%	567	17%	570	17%	351	11%
Language: Understand, Edit for Mechanics	1,256	38%	634	19%	506	15%	524	16%	362	11%

195- 195 -195	18.0
195 -195 -195	18.1
194- 194 -194	18.7

Explanatory Notes

Due to statistical unreliability, summary data for groups of less than 10 are not shown.



Winter 2024-2025 Term:

Network: Alaska DEED

Norms Reference Data: 2020 Norms Weeks of Instruction:

20 (Winter 2025)

None **Grouping: Small Group Display:** No

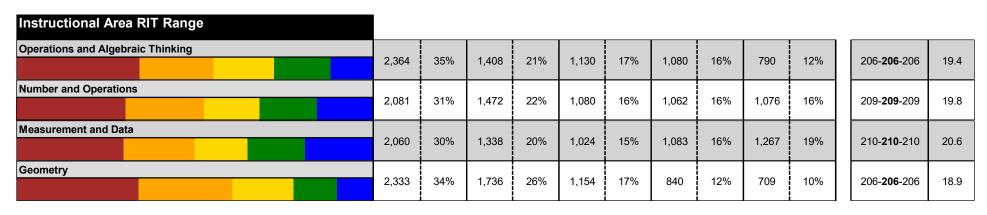
Math: Math K-12

Growth: Math 2-5 AK 2012 1.1 / AK Mathematics Standards: 2012

Summary	
Total Number of Students With Valid Growth Scores	6,772
Mean RIT Score	207.8
Standard Deviation	17.9
Network Grade-Level Mean RIT	207.8
Students At or Above Network Grade-Level Mean RIT	3,507
Grade-Level Mean RIT	214.7
Students At or Above Grade-Level Mean RIT	2,409

		.o < 21		Avg 21-40		vg 41-60		Avg 61-80	F %ile	li > 80
Overall Performance	count	%	count	%	count	%	count	%	count	%
Growth: Math 2-5 AK 2012 1.1 / AK Mathematics Standards: 2012	2,252	33%	1,405	21%	1,156	17%	999	15%	960	14%

Mean RIT Score	Std Dev
(+/- Smp Err)	
208- 208 -208	17.9



Explanatory Notes

Due to statistical unreliability, summary data for groups of less than 10 are not shown.



Winter 2024-2025 Term:

Network: Alaska DEED

Norms Reference Data: 2020 Norms Weeks of Instruction:

20 (Winter 2025)

Grouping: Small Group Display: None No

Language Arts: Reading

Growth: Reading 2-5 AK 2012 1.1 / AK English/Language Arts Standards: 2012

Summary	
Total Number of Students With Valid Growth Scores	6,732
Mean RIT Score	203.7
Standard Deviation	18.3
Network Grade-Level Mean RIT	203.7
Students At or Above Network Grade-Level Mean RIT	3,771
Grade-Level Mean RIT	209.1
Students At or Above Grade-Level Mean RIT	2,857

	L %ile		Lo.	Avg 21-40		vg 41-60		lvg 61-80	H %ile	li > 80
Overall Performance	count	%	count	%	count	%	count	%	count	%
Growth: Reading 2-5 AK 2012 1.1 / AK English/Language Arts Standards: 2012	2,060	31%	1.080	16%	1.266	19%	1.289	19%	1,037	15%
	_,000	0.70	.,000	.070	.,200	.070	.,	.070	1,001	.070

Mean RIT Score	Std Dev
(+/- Smp Err)	
204 -204 -204	18.3

Instructional Area RIT Range										
Literary Text	2,074	31%	1,169	17%	1,182	18%	1,251	19%	1,056	16%
Informational Text	2,092	31%	1,287	19%	1,111	17%	1,277	19%	965	14%
Vocabulary	1,890	28%	1,094	16%	1,280	19%	1,411	21%	1,057	16%

204 -204 -204	19.0
203 -203 -203	19.4
204 -204 -205	19.5

Explanatory Notes

Due to statistical unreliability, summary data for groups of less than 10 are not shown.



Winter 2024-2025 Term:

Network: Alaska DEED

Norms Reference Data: 2020 Norms

20 (Winter 2025)

Weeks of Instruction:

None **Grouping: Small Group Display:** No

Language Arts: Language Usage

Growth: Language 2+ AK 2012 1.1 / AK English/Language Arts Standards: 2012

Summary	
Total Number of Students With Valid Growth Scores	3,328
Mean RIT Score	200.1
Standard Deviation	18.0
Network Grade-Level Mean RIT	200.1
Students At or Above Network Grade-Level Mean RIT	1,863
Grade-Level Mean RIT	208.4
Students At or Above Grade-Level Mean RIT	1,189

	L %ile	-	Lo <i>l</i> %ile 2	•	Av %ile 4	•	Hi <i>A</i> %ile (vg 61-80	H %ile	
Overall Performance	count	%	count	%	count	%	count	%	count	%
Growth: Language 2+ AK 2012 1.1 / AK English/Language Arts Standards: 2012	1,184	36%	655	20%	603	18%	515	15%	371	11%
	.,	0070		2070		.070	0.0	.075	U	,

Mean RIT Score	Std Dev
(+/- Smp Err)	
200 -200 -200	18.0

Instructional Area RIT Range										
Writing: Write, Revise Texts for Purpose and Audience	1,282	39%	607	18%	584	18%	494	15%	361	11%
Language: Understand, Edit for Grammar, Usage	1,175	35%	582	17%	643	19%	519	16%	409	12%
Language: Understand, Edit for Mechanics	1,198	36%	502	15%	583	18%	584	18%	461	14%

199 -199 -200	18.8
200 -201 -201	18.9
201- 201 -201	19.8

Explanatory Notes

Due to statistical unreliability, summary data for groups of less than 10 are not shown.



Winter 2024-2025 Term:

Network: Alaska DEED

Norms Reference Data: 2020 Norms Weeks of Instruction:

20 (Winter 2025)

Grouping: Small Group Display: None No

Math: Math K-12

Growth: Math 6+ AK 2012 1.1 / AK Mathematics Standards: 2012

Summary	
Total Number of Students With Valid Growth Scores	6,219
Mean RIT Score	213.0
Standard Deviation	17.6
Network Grade-Level Mean RIT	213.0
Students At or Above Network Grade-Level Mean RIT	3,076
Grade-Level Mean RIT	219.6
Students At or Above Grade-Level Mean RIT	2,147

	Lo LoAvg %ile < 21 %ile 21-40		Avg HiAvg %ile 41-60 %ile 61-80			_	Hi %ile > 80			
Overall Performance	count	%	count	%	count	%	count	%	count	%
Growth: Math 6+ AK 2012 1.1 / AK Mathematics Standards: 2012	1,980	32%	1,507	24%	1,014	16%	926	15%	792	13%

Mean RIT Score	Std Dev
(+/- Smp Err)	
213- 213 -213	17.6

Instructional Area RIT Range													
Operations and Algebraic Thinking	2,162	35%	1,242	20%	934	15%	1,005	16%	876	14%	2	12- 212 -213	20.0
The Real and Complex Number Systems	2,157	35%	1,246	20%	1,064	17%	890	14%	862	14%	2	12 -213 -213	20.1
Geometry	1,324	21%	1,661	27%	1,307	21%	933	15%	994	16%	2	17 -217 -217	18.1
Statistics and Probability	2,327	37%	1,474	24%	1,083	17%	777	12%	558	9%	20	09- 209 -210	19.4

Explanatory Notes

Due to statistical unreliability, summary data for groups of less than 10 are not shown.



Winter 2024-2025 Term:

Network: Alaska DEED

Norms Reference Data: 2020 Norms Weeks of Instruction:

20 (Winter 2025)

None **Grouping: Small Group Display:** No

Language Arts: Reading

Growth: Reading 6+ AK 2012 1.1 / AK English/Language Arts Standards: 2012

Summary	
Total Number of Students With Valid Growth Scores	6,214
Mean RIT Score	208.1
Standard Deviation	17.0
Network Grade-Level Mean RIT	208.1
Students At or Above Network Grade-Level Mean RIT	3,229
Grade-Level Mean RIT	213.8
Students At or Above Grade-Level Mean RIT	2,514

	Lo %ile < 21		LoAvg %ile 21-40		Avg %ile 41-60		HiAvg %ile 61-80		Hi %ile > 80	
Overall Performance	count	%	count	%	count	%	count	%	count	%
Growth: Reading 6+ AK 2012 1.1 / AK English/Language Arts Standards: 2012	1,869	30%	1.248	20%	1.152	19%	1,109	18%	836	13%
	1,000		,		.,		.,			

Mean RIT Score	Std Dev
(+/- Smp Err)	
208- 208 -208	17.0

Instructional Area RIT Range										
Literary Text	2,004	32%	1,177	19%	1,063	17%	1,117	18%	853	14%
Informational Text	2,008	32%	1,265	20%	1,071	17%	1,078	17%	792	13%
Vocabulary	1,777	29%	1,133	18%	1,217	20%	1,151	19%	936	15%

208- 208 -208	18.0
207- 207 -208	17.9
209- 209 -209	18.6

Explanatory Notes

Due to statistical unreliability, summary data for groups of less than 10 are not shown.



Winter 2024-2025 Term:

Network: Alaska DEED

Norms Reference Data: 2020 Norms Weeks of Instruction:

20 (Winter 2025)

None **Grouping: Small Group Display:** No

Language Arts: Language Usage

Growth: Language 2+ AK 2012 1.1 / AK English/Language Arts Standards: 2012

Summary	
Total Number of Students With Valid Growth Scores	3,048
Mean RIT Score	205.3
Standard Deviation	17.7
Network Grade-Level Mean RIT	205.3
Students At or Above Network Grade-Level Mean RIT	1,631
Grade-Level Mean RIT	212.8
Students At or Above Grade-Level Mean RIT	1,148

	L %ile		Lo/ %ile	Avg 21-40		vg 41-60		\vg 61-80	F %ile	li > 80
Overall Performance	count	%	count	%	count	%	count	%	count	%
Growth: Language 2+ AK 2012 1.1 / AK English/Language Arts Standards: 2012	1,147	38%	549	18%	461	15%	477	16%	414	14%
	,,,,,,,,	0070	040	1570	131	1570	'''	1570		. 770

Mean RIT Score	Std Dev
(+/- Smp Err)	
205- 205 -206	17.7

Instructional Area RIT Range										
Writing: Write, Revise Texts for Purpose and Audience	1,147	38%	545	18%	518	17%	446	15%	392	13%
Language: Understand, Edit for Grammar, Usage	1,101	36%	592	19%	428	14%	491	16%	436	14%
Language: Understand, Edit for Mechanics	1,032	34%	615	20%	466	15%	457	15%	478	16%

204- 205 -205	18.6
205 -205 -206	18.6
206- 206 -206	19.4

Explanatory Notes

Due to statistical unreliability, summary data for groups of less than 10 are not shown.



Term: Winter 2024-2025

Network: Alaska DEED

Norms Reference Data: 2020 Norms

Small Group Display:

2020 Norms 20 (Winter 2025)

Weeks of Instruction: 20 (
Grouping: Nor

None No

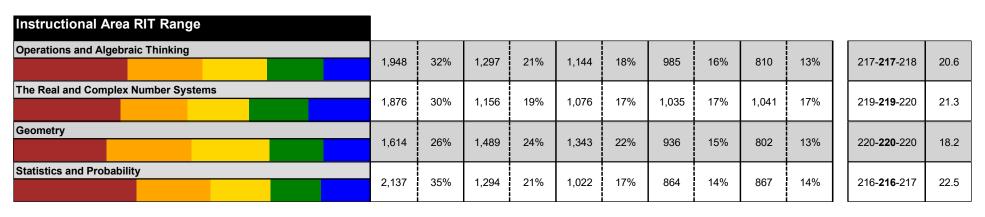
Math: Math K-12

Growth: Math 6+ AK 2012 1.1 / AK Mathematics Standards: 2012

Summary	
Total Number of Students With Valid Growth Scores	6,184
Mean RIT Score	218.1
Standard Deviation	18.8
Network Grade-Level Mean RIT	218.1
Students At or Above Network Grade-Level Mean RIT	3,015
Grade-Level Mean RIT	224.0
Students At or Above Grade-Level Mean RIT	2,393

	Lo LoAvg %ile < 21 %ile 21-40		Av %ile 4	/g 41-60		Avg 61-80	Hi %ile > 80			
Overall Performance	count	%	count	%	count	%	count	%	count	%
Growth: Math 6+ AK 2012 1.1 / AK Mathematics Standards: 2012	1,939	31%	1,268	21%	1,136	18%	997	16%	844	14%

Mean RIT Score	Std Dev
(+/- Smp Err)	
218 -218 -218	18.8



Explanatory Notes

Due to statistical unreliability, summary data for groups of less than 10 are not shown.



Term: Winter 2024-2025

Network: Alaska DEED

Norms Reference Data: 2020 Norms

2020 Norms 20 (Winter 2025)

Weeks of Instruction: 20 (W Grouping: None

Grouping: Nor **Small Group Display:** No

Language Arts: Reading

Growth: Reading 6+ AK 2012 1.1 / AK English/Language Arts Standards: 2012

Summary	
Total Number of Students With Valid Growth Scores	6,124
Mean RIT Score	211.9
Standard Deviation	16.6
Network Grade-Level Mean RIT	211.8
Students At or Above Network Grade-Level Mean RIT	3,328
Grade-Level Mean RIT	217.1
Students At or Above Grade-Level Mean RIT	2,437

	Lo %ile < 21		LoAvg %ile 21-40		Avg %ile 41-60		HiAvg %ile 61-80		Hi %ile > 80	
Overall Performance	count	%	count	%	count	%	count	%	count	%
Growth: Reading 6+ AK 2012 1.1 / AK English/Language Arts Standards: 2012	1,780	29%	1,219	20%	1,167	19%	1,216	20%	742	12%

Mean RIT Score	Std Dev
(+/- Smp Err)	
212- 212 -212	16.6

Instructional Area RIT Range										
Literary Text	1,820	30%	1,204	20%	1,216	20%	1,137	19%	747	12%
Informational Text	1,819	30%	1,269	21%	1,161	19%	1,150	19%	725	12%
Vocabulary	1,637	27%	1,261	21%	1,176	19%	1,158	19%	892	15%

211 -211 -212	17.6
211 -211 -211	17.5
213- 213 -213	18.2

Explanatory Notes

Due to statistical unreliability, summary data for groups of less than 10 are not shown.



Winter 2024-2025 Term:

Network: Alaska DEED

Norms Reference Data: 2020 Norms Weeks of Instruction:

20 (Winter 2025)

None **Grouping: Small Group Display:** No

Language Arts: Language Usage

Growth: Language 2+ AK 2012 1.1 / AK English/Language Arts Standards: 2012

Summary	
Total Number of Students With Valid Growth Scores	2,896
Mean RIT Score	209.1
Standard Deviation	17.2
Network Grade-Level Mean RIT	209.1
Students At or Above Network Grade-Level Mean RIT	1,591
Grade-Level Mean RIT	215.3
Students At or Above Grade-Level Mean RIT	1,148

	Lo %ile < 21		LoAvg %ile 21-40		Avg %ile 41-60		HiAvg %ile 61-80		Hi %ile > 80	
Overall Performance	count	%	count	%	count	%	count	%	count	%
Growth: Language 2+ AK 2012 1.1 / AK English/Language Arts Standards: 2012	938	32%	502	17%	570	20%	526	18%	360	12%
	000	0270	002	11 70	070	2070	020	1070	000	1270

Mean RIT Score	Std Dev
(+/- Smp Err)	
209 -209 -209	17.2

Instructional Area RIT Range										
Writing: Write, Revise Texts for Purpose and Audience	965	33%	503	17%	517	18%	521	18%	390	13%
Language: Understand, Edit for Grammar, Usage	921	32%	538	19%	528	18%	529	18%	380	13%
Language: Understand, Edit for Mechanics	883	30%	598	21%	517	18%	488	17%	410	14%

209- 209 -209	18.3
209 -209 -209	18.1
209 -210 -210	18.4

Explanatory Notes

Due to statistical unreliability, summary data for groups of less than 10 are not shown.



Term: Winter 2024-2025

Network: Alaska DEED

Norms Reference Data: 2020 Norms

2020 Norms 20 (Winter 2025)

Weeks of Instruction:

Grouping: None **Small Group Display:** No

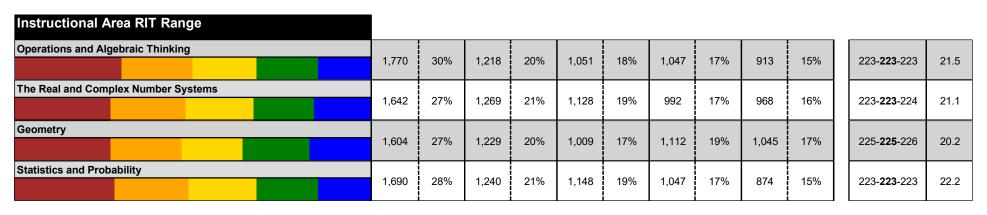
Math: Math K-12

Growth: Math 6+ AK 2012 1.1 / AK Mathematics Standards: 2012

Summary	
Total Number of Students With Valid Growth Scores	5,999
Mean RIT Score	223.5
Standard Deviation	19.4
Network Grade-Level Mean RIT	223.5
Students At or Above Network Grade-Level Mean RIT	3,017
Grade-Level Mean RIT	228.1
Students At or Above Grade-Level Mean RIT	2,410

	Lo %ile < 21		LoAvg %ile 21-40		Avg %ile 41-60		HiAvg %ile 61-80		Hi %ile > 80	
Overall Performance	count	%	count	%	count	%	count	%	count	%
Growth: Math 6+ AK 2012 1.1 / AK Mathematics Standards: 2012	1,698	28%	1,209	20%	1,191	20%	977	16%	924	15%

Mean RIT Score	Std Dev
(+/- Smp Err)	
223 -223 -224	19.4



Explanatory Notes

Due to statistical unreliability, summary data for groups of less than 10 are not shown.



Winter 2024-2025 Term:

Network: Alaska DEED

Norms Reference Data: 2020 Norms Weeks of Instruction:

20 (Winter 2025)

None **Grouping:**

Small Group Display: No

Language Arts: Reading

Growth: Reading 6+ AK 2012 1.1 / AK English/Language Arts Standards: 2012

Summary	
Total Number of Students With Valid Growth Scores	5,951
Mean RIT Score	216.1
Standard Deviation	16.2
Network Grade-Level Mean RIT	216.1
Students At or Above Network Grade-Level Mean RIT	3,096
Grade-Level Mean RIT	220.5
Students At or Above Grade-Level Mean RIT	2,513

		Lo %ile < 21		LoAvg %ile 21-40		vg 41-60	HiAvg %ile 61-80		Hi %ile > 80	
Overall Performance	count	%	count	%	count	%	count	%	count	%
Growth: Reading 6+ AK 2012 1.1 / AK English/Language Arts Standards: 2012	1,554	26%	1,207	20%	1,243	21%	1,225	21%	722	12%
	,		,		, -		, -			

Mean RIT Score	Std Dev
(+/- Smp Err)	
216- 216 -216	16.2

Instructional Area RIT Range										
Literary Text	1,631	27%	1,301	22%	1,229	21%	1,065	18%	725	12%
Informational Text	1,596	27%	1,262	21%	1,246	21%	1,116	19%	731	12%
Vocabulary	1,454	24%	1,133	19%	1,122	19%	1,338	22%	904	15%

215- 215 -215	17.1
215 -215 -216	17.2
217- 217 -218	17.8

Explanatory Notes

Custom Grade Report

Due to statistical unreliability, summary data for groups of less than 10 are not shown.



Winter 2024-2025 Term:

Network: Alaska DEED

Norms Reference Data: 2020 Norms Weeks of Instruction:

20 (Winter 2025)

None **Grouping: Small Group Display:** No

Language Arts: Language Usage

Growth: Language 2+ AK 2012 1.1 / AK English/Language Arts Standards: 2012

Summary	
Total Number of Students With Valid Growth Scores	2,807
Mean RIT Score	212.3
Standard Deviation	16.6
Network Grade-Level Mean RIT	212.3
Students At or Above Network Grade-Level Mean RIT	1,487
Grade-Level Mean RIT	217.7
Students At or Above Grade-Level Mean RIT	1,157

	Lo %ile < 21		LoAvg %ile 21-40		Avg %ile 41-60		HiAvg %ile 61-80		Hi %ile > 80	
Overall Performance	count	%	count	%	count	%	count	%	count	%
Growth: Language 2+ AK 2012 1.1 / AK English/Language Arts Standards: 2012	872	31%	562	20%	489	17%	529	19%	355	13%
	072	0170	002	2070	400	11 70	020	1070	000	1070

Mean RIT Score	Std Dev
(+/- Smp Err)	
212 -212- 213	16.6

Instructional Area RIT Range										
Writing: Write, Revise Texts for Purpose and Audience						.=				. =
	941	34%	505	18%	408	15%	530	19%	423	15%
Language: Understand, Edit for Grammar, Usage		000/	- 40	400/		400/	.=-	4=0/		100/
	905	32%	542	19%	527	19%	479	17%	354	13%
Language: Understand, Edit for Mechanics										. =
	782	28%	579	21%	518	18%	517	18%	411	15%

212 -212 -213	18.1
211 -212 -212	17.3
213 -213 -214	17.8

Explanatory Notes

Due to statistical unreliability, summary data for groups of less than 10 are not shown.



Winter 2024-2025 Term:

Network: Alaska DEED

Norms Reference Data: 2020 Norms Weeks of Instruction:

20 (Winter 2025)

None **Grouping: Small Group Display:** No

Math: Math K-12

Growth: Math 6+ AK 2012 1.1 / AK Mathematics Standards: 2012

Summary	
Total Number of Students With Valid Growth Scores	5,191
Mean RIT Score	226.7
Standard Deviation	20.1
Network Grade-Level Mean RIT	226.6
Students At or Above Network Grade-Level Mean RIT	2,630
Grade-Level Mean RIT	228.7
Students At or Above Grade-Level Mean RIT	2,381

	Lo %ile < 21		LoAvg %ile 21-40		Avg %ile 41-60		HiAvg %ile 61-80		Hi %ile > 80	
Overall Performance	count	%	count	%	count	%	count	%	count	%
Growth: Math 6+ AK 2012 1.1 / AK Mathematics Standards: 2012	1,166	22%	1,030	20%	1,198	23%	923	18%	874	17%

Mean RIT Score	Std Dev
(+/- Smp Err)	
226- 227 -227	20.1

Instructional Area RIT Range												
Operations and Algebraic Thinking	1,167	22%	949	18%	1,076	21%	1,060	20%	939	18%	227 -227 -227	21.9
The Real and Complex Number Systems	1,251	24%	1,067	21%	1,019	20%	936	18%	918	18%	226- 226 -227	22.1
Geometry	1,135	22%	1,129	22%	1,077	21%	996	19%	852	16%	227 -227 -228	20.1
Statistics and Probability	1,192	23%	1,007	19%	1,067	21%	1,044	20%	879	17%	226- 226 -227	22.5

Explanatory Notes

Due to statistical unreliability, summary data for groups of less than 10 are not shown.



Winter 2024-2025 Term:

Network: Alaska DEED

Norms Reference Data: 2020 Norms Weeks of Instruction:

20 (Winter 2025)

Grouping: Small Group Display: None

No

Language Arts: Reading

Growth: Reading 6+ AK 2012 1.1 / AK English/Language Arts Standards: 2012

Summary	
Total Number of Students With Valid Growth Scores	5,289
Mean RIT Score	217.5
Standard Deviation	16.0
Network Grade-Level Mean RIT	217.5
Students At or Above Network Grade-Level Mean RIT	2,728
Grade-Level Mean RIT	220.5
Students At or Above Grade-Level Mean RIT	2,336

	Lo %ile < 21		LoAvg %ile 21-40		Avg %ile 41-60		HiAvg %ile 61-80		Hi %ile > 80	
Overall Performance	count	%	count	%	count	%	count	%	count	%
Growth: Reading 6+ AK 2012 1.1 / AK English/Language Arts Standards: 2012	1,120	21%	1.236	23%	1.192	23%	1.148	22%	593	11%
	1,120	2170	1,200	1 20%	1,102		.,			

Mean RIT Score	Std Dev
(+/- Smp Err)	
217- 217 -218	16.0

Instructional Area RIT Range										
Literary Text	1,265	24%	1,189	22%	1,209	23%	1,035	20%	591	11%
Informational Text	1,121	21%	1,297	25%	1,164	22%	1,131	21%	576	11%
Vocabulary	1,059	20%	1,097	21%	1,147	22%	1,195	23%	791	15%

216 -216 -217	17.6
217 -217 -217	16.8
219 -219 -219	17.5

Explanatory Notes

Due to statistical unreliability, summary data for groups of less than 10 are not shown.



Winter 2024-2025 Term:

Network: Alaska DEED

Norms Reference Data: 2020 Norms Weeks of Instruction:

20 (Winter 2025)

Grouping: Small Group Display: None No

Language Arts: Language Usage

Growth: Language 2+ AK 2012 1.1 / AK English/Language Arts Standards: 2012

Summary	
Total Number of Students With Valid Growth Scores	2,694
Mean RIT Score	214.1
Standard Deviation	17.0
Network Grade-Level Mean RIT	214.1
Students At or Above Network Grade-Level Mean RIT	1,363
Grade-Level Mean RIT	218.2
Students At or Above Grade-Level Mean RIT	1,139

	L %ile		Lo.	Avg 21-40	Av %ile	/g 41-60		Avg 61-80	H %ile	li > 80
Overall Performance	count	%	count	%	count	%	count	%	count	%
Growth: Language 2+ AK 2012 1.1 / AK English/Language Arts Standards: 2012	781	29%	550	20%	450	17%	518	19%	395	15%
	701	2070	000	2070	100	11 /0	0.0	1070	000	1070

Mean RIT Score	Std Dev
(+/- Smp Err)	
214 -214 -214	17.0

Instructional Area RIT Range										
Writing: Write, Revise Texts for Purpose and Audience	911	34%	499	19%	414	15%	430	16%	440	16%
Language: Understand, Edit for Grammar, Usage	750	28%	556	21%	490	18%	500	19%	398	15%
Language: Understand, Edit for Mechanics	605	22%	555	21%	581	22%	491	18%	462	17%

213 -213 -214	18.9
214 -214 -214	17.8
216 -216 -216	18.1

Explanatory Notes

Due to statistical unreliability, summary data for groups of less than 10 are not shown.